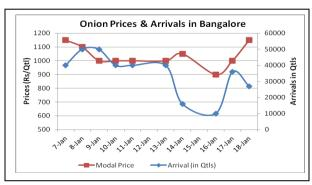
Market Intelligence System

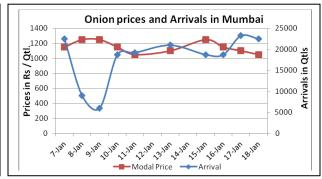
Daily Onion Report 20th January 2014

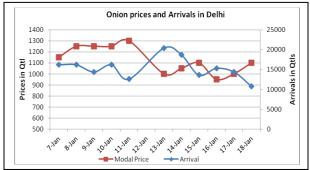
Onion Fundamentals:

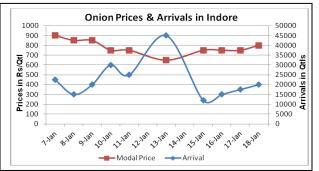
- Sources revealed that in Pimpalgaon, approximately 80% of kharif onion and 20% of late kharif onion is arriving in market on a daily basis.
- Late kharif arrivals have started arriving in market from Maharashtra and few parts of Gujarat. According
 to trade sources approximately 5-6% of kharif onion is left in Maharashtra.
- In Delhi, wholesale prices are in the range of Rs 1000 to Rs 1550/ quintal whereas prices in retail market are in the range of Rs 2000/ quintal.
- In Nashik and Satana, arrival of kharif crop has almost over and late kharif arrival has started arriving in market.
- In Solapur and Bangalore, approximately 40000 quintals of onion are arriving on a daily basis which is maximum arrivals across all the markets.

Onion wholesale Prices & Arrivals in Producing & Consumption Centers









(Source: AGRIWATCH)

Onion Prices & Arrivals in Major Mandis as on 18.1.2014

Mandis	Nashik	Lasalgaon	Pimpalgaon	Niphad	Pune	Indore	Delhi	Bangalore
Price (Rs/Qtl)	800-1000	Closed	Closed	400-1100	Closed	500-1100	700-1500	1000-1300
Arrivals (Qtl)	2000	Closed	Closed	20400	Closed	20000	10800	27000

Onion Prices & Arrivals in Major Mandis as on 17.1.2014

Mandis	Nashik	Lasalgaon	Pimpalgaon	Niphad	Pune	Indore	Delhi	Bangalore
Price (Rs/Qtl)	900-1100	750-1000	900-1100	Closed	800-1100	500-1000	800-1200	800-1200
Arrivals (Qtl)	800	22000	25000	Closed	12500	17500	14400	36000

(Source: AGRIWATCH)





Onion Prices in major markets - Wholesale vs. Retail as on 17 January 2014

Centre	Min. Price	Max. Price	Modal Price	Retail Price
AHMEDABAD	750	1400	1075	1600
AMRITSAR	1100	1300	1200	2000
BANGALORE	1000	1200	1100	1700
BARAUT	1300	1400	1350	1700
BHUBANESHWAR	1300	1350	1325	1700
CHANDIGARH	1500	1750	1625	2500
CHENNAI	1400	1600	1500	2400
DELHI	875	1500	1187	2000
GANGATOK	1800	2200	2000	2500
GUWAHATI	1400	1500	1450	2200
INDORE	500	1000	750	1500
JAIPUR	1000	1100	1055	1800
JAMMU	1400	1600	1500	2000
KOLKATA	1000	1125	1063	2000
LASALGAON	800	1191	1011	1400
LUCKNOW	1400	1500	1450	1800
MUMBAI	900	1200	1050	2000
NASIK	1150	1250	1210	1450
PATNA	1200	1300	1250	2000
PUNE	800	1100	1000	1500
RAIPUR	1100	1200	1155	1800
RANCHI	1075	1200	1100	1600
SHIMLA	1250	1350	1300	2000
SRINAGAR	1700	2000	1800	2300

(Source: State Civil Supplies Dept)

The information contained in this document has been compiled by Agriwatch from sources believed to be reliable, such as NHB, Agmarknet, etc. and directly from traders in mandis. However, users of this data are requested to use the information with due caution and crosscheck with other sources. This document is not, and should not be construed as an offer to sell or buy any commodities. This document may not be reproduced, distributed or published without the express consent of SFAC $\,$



