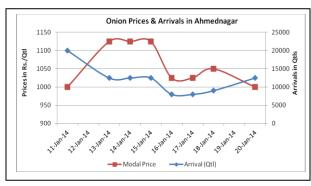
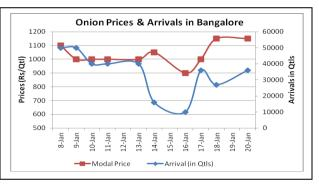
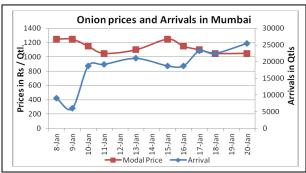
## **Onion Fundamentals:**

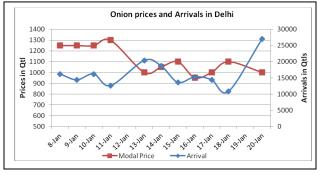
- Late kharif arrivals have started arriving in market from Maharashtra and few parts of Gujarat. According to trade sources approximately 5-6% of kharif onion is left in Maharashtra.
- In Delhi, wholesale prices are in the range of Rs 700 to Rs 1300/ quintal whereas prices in retail market are in the range of Rs 2000/ quintal.
- In Nashik and Satana, arrival of kharif crop has almost over and late kharif arrival has started arriving in market.
- In Solapur and Bangalore, approximately 40000 quintals of onion are arriving on a daily basis which is maximum arrivals across all the markets.

## Onion wholesale Prices & Arrivals in Producing & Consumption Centers









(Source: AGRIWATCH)

## Onion Prices & Arrivals in Major Mandis as on 18.1.2014

Mandis	Nashik	Lasalgaon	Pimpalgaon	Niphad	Pune	Indore	Delhi	Bangalore
Price (Rs/Qtl)	800-1100	800-1100	900-1100	500-1000	900-1100	Closed	700-1300	1000-1300
Arrivals (Qtl)	2000	20000	17500	36000	10000	Closed	27000	36000

#### Onion Prices & Arrivals in Major Mandis as on 17.1.2014

Mandis	Nashik	Lasalgaon	Pimpalgaon	Niphad	Pune	Indore	Delhi	Bangalore
Price (Rs/Qtl)	800-1000	Closed	Closed	400-1100	Closed	500-1100	700-1500	1000-1300
Arrivals (Qtl)	2000	Closed	Closed	20400	Closed	20000	10800	27000

(Source: AGRIWATCH)





# Onion Prices in major markets - Wholesale vs. Retail as on 20 January 2014

Centre	Min. Price	Max. Price	Modal Price	Retail Price
AHMEDABAD	750	1150	950	1500
AMRITSAR	1100	1350	1300	2000
BANGALORE	900	1300	1100	1800
CHANDIGARH	1200	1400	1300	2000
CHENNAI	1300	1500	1400	2200
DELHI	800	1400	1100	2000
GANGATOK	2000	2400	2300	2800
GUWAHATI	1400	1500	1450	2200
HYDERABAD	600	1000	800	1500
JAIPUR	1050	1150	1105	1900
JAMMU	1300	1400	1350	1800
KOLKATA	1250	1375	1313	2400
LASALGAON	750	1175	950	1400
LUCKNOW	1350	1550	1450	1800
MUMBAI	900	1200	1050	2000
NASIK	1100	1300	1210	1500
PATNA	1200	1300	1250	2000
PIMPALGAON	800	1151	918	1350
PUNE	900	1200	1100	1500
RAIPUR	1100	1200	1140	2000
RANCHI	1000	1260	1200	1600
SHIMLA	1250	1350	1300	2000
SRINAGAR	1800	2000	1900	2300
TRIVANDRUM	1700	2000	1800	2500

(Source: State Civil Supplies Dept)

### Disclaimer

The information contained in this document has been compiled by Agriwatch from sources believed to be reliable, such as NHB, Agmarknet, etc. and directly from traders in mandis. However, users of this data are requested to use the information with due caution and crosscheck with other sources. This document is not, and should not be construed as an offer to sell or buy any commodities. This document may not be reproduced, distributed or published without the express consent of SFAC



