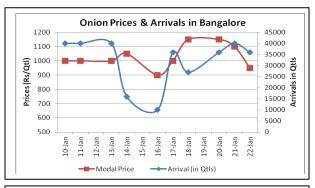
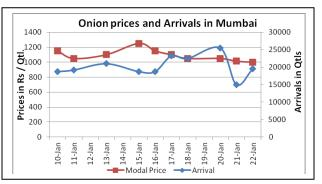
23 January 2014

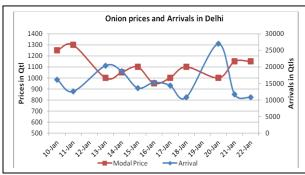
## **Onion Fundamentals:**

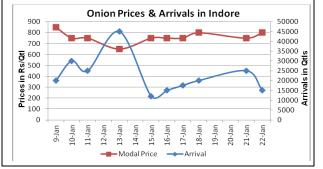
- Harvesting of late kharif onion has started from beginning of January and will continue till March end and may extend upto early April.
- As per state Govt estimate, this year late kharif acreage is 1.28 lakh hectares. Normal acreage of late kharif onion is 95000 hectares.
- Late kharif arrivals have started arriving in market from Maharashtra and few parts of Gujarat. According to trade sources approximately 5-6% of kharif onion is left in Maharashtra.
- In Delhi, wholesale prices are in the range of Rs 700 to Rs 1300/ quintal whereas prices in retail market are in the range of Rs 2000/ quintal.

# Onion wholesale Prices & Arrivals in Producing & Consumption Centers









(Source: AGRIWATCH)

# Onion Prices & Arrivals in Major Mandis as on 22.1.2014

Mandis	Nashik	Lasalgaon	Pimpalgaon	Niphad	Pune	Indore	Delhi	Bangalore
Price (Rs/Qtl)	800-1000	800-1100	900-1100	400-980	800-1010	500-1100	800-1500	800-1100
Arrivals (Qtl)	2000	15000	10000	12000	8000	15000	10800	36000

#### Onion Prices & Arrivals in Major Mandis as on 21.1.2014

Mandis	Nashik	Lasalgaon	Pimpalgaon	Niphad	Pune	Indore	Delhi	Bangalore
Price (Rs/Qtl)	1000-1100	1000-1200	450-1800	500-950	800-1050	500-1000	1000-1300	1000-1200
Arrivals (Qtl)	1000	50000	12500	20400	9370	25000	11700	40000

(Source: AGRIWATCH)





# **Market Intelligence System**

# **Daily Onion Report**

23 January 2014

Onion Prices in major markets - Wholesale vs. Retail as on 22 January 2014

on Thees in major market		ltan as on 22 Janua	.,	
Centre	Min. Price	Max. Price	Modal Price	Retail Price
AHMEDABAD	750	1100	925	1600
BANGALORE	1000	1200	1100	1800
BARAUT	1300	1400	1350	1700
BHUBANESHWAR	1350	1450	1400	1800
CHANDIGARH	1150	1250	1200	2000
CHENNAI	1200	1400	1300	2000
DELHI	937	1562	1249	2000
GANGATOK	1800	2200	2000	2500
HYDERABAD	700	1000	800	1400
JAIPUR	900	1000	955	1600
JAMMU	1300	1400	1350	1800
KOLKATA	1125	1200	1163	2200
LASALGAON	800	1070	925	1300
LUCKNOW	1400	1500	1450	1800
MUMBAI	900	1300	1100	2000
NASIK	800	1000	910	1200
PATNA	1200	1300	1250	2000
PIMPALGAON	700	1010	925	1200
PUNE	1000	1300	1200	1600
RANCHI	1200	1400	1360	1800
SHIMLA	1200	1300	1250	2000
SRINAGAR	1800	2300	2100	2500
SURAT	700	800	750	1200
TRIVANDRUM	1600	1800	1700	2300

(Source: State Civil Supplies Dept)

#### Disclaimer

The information contained in this document has been compiled by Agriwatch from sources believed to be reliable, such as NHB, Agmarknet, etc. and directly from traders in mandis. However, users of this data are requested to use the information with due caution and crosscheck with other sources. This document is not, and should not be construed as an offer to sell or buy any commodities. This document may not be reproduced, distributed or published without the express consent of SFAC



