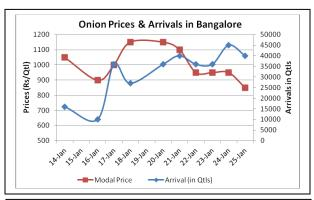
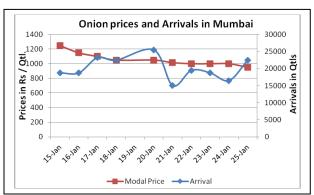
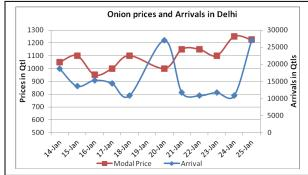
Onion Fundamentals:

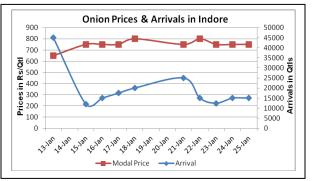
- Harvesting of late kharif onion has started from beginning of January and will continue till March end and may extend upto early April.
- As per state Government estimate, this year late kharif acreage is 1.28 lakh hectares. Normal acreage of late kharif onion is 95000 hectares.
- Total production of late kharif onion is expected to be 22-23 Lakh ton with average yield of 20.10 ton/ha.
- Harvest timing of late kharif onion is as follows- Jan: 25-30%, Feb: 30-35%, March: 30-32% and April: 5-10%.
- In Delhi, wholesale modal prices are ranging in the range of Rs 1000-Rs 1500/ quintal whereas retail prices are in the range of Rs 2000/ quintal.

Onion wholesale Prices & Arrivals in Producing & Consumption Centers









(Source: AGRIWATCH)

Onion Prices & Arrivals in Major Mandis as on 25.1.2014

Mandis	Nashik	Lasalgaon	Pimpalgaon	Niphad	Pune	Indore	Delhi	Bangalore
Price (Rs/Qtl)	800-1000	Closed	Closed	500-1200	Closed	500-1000	950-1500	700-1000
Arrivals (Qtl)	700	Closed	Closed	14400	Closed	15000	27000	40000

Onion Prices & Arrivals in Major Mandis as on 24.1.2014

Mandis	Nashik	Lasalgaon	Pimpalgaon	Niphad	Pune	Indore	Delhi	Bangalore
Price (Rs/Qtl)	800-1000	800-1100	900-1100	Closed	700-1000	500-1000	1000-1500	800-1100
Arrivals (Qtl)	2400	15000	12500	Closed	22500	15000	10800	45000

(Source: AGRIWATCH)





27 January 2014

Onion Prices in major markets – Wholesale vs. Retail as on 25 January 2014

Centre	Min. Price	Max. Price	Modal Price	Retail Price
AHMEDABAD	650	1300	975	1600
AMRITSAR	1250	1500	1350	2000
BANGALORE	900	1100	1000	1600
BARAUT	1300	1400	1350	1700
BHOPAL	600	800	700	1000
BHUBANESHWAR	1300	1500	1400	1800
CHENNAI	1200	1400	1300	2000
DELHI	1000	1575	1287	2000
GANGATOK	2000	2400	2300	2800
GUWAHATI	1400	1500	1450	2000
HYDERABAD	600	1100	900	1400
JAIPUR	900	1100	1010	1800
JAMMU	1200	1400	1300	1800
KOLKATA	1250	1375	1313	2300
LASALGAON	600	1060	900	1300
LUCKNOW	1250	1450	1350	1900
MUMBAI	800	1200	1000	2000
NASIK	900	1100	1010	1300
PATNA	1200	1300	1250	2000
PIMPALGAON	751	1051	901	1250
PUNE	900	1100	1000	1500
RANCHI	1100	1300	1270	1800
SHIMLA	1200	1400	1300	2000
SRINAGAR	1600	1900	1800	2200
TRIVANDRUM	1600	1800	1700	2400

(Source: State Civil Supplies Dept)

Disclaimer

The information contained in this document has been compiled by Agriwatch from sources believed to be reliable, such as NHB, Agmarknet, etc. and directly from traders in mandis. However, users of this data are requested to use the information with due caution and crosscheck with other sources. This document is not, and should not be construed as an offer to sell or buy any commodities. This document may not be reproduced, distributed or published without the express consent of SFAC



