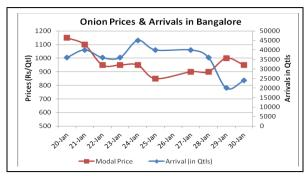
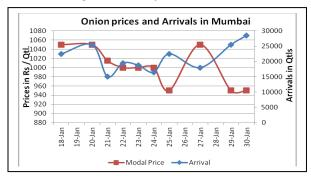
31 January 2014

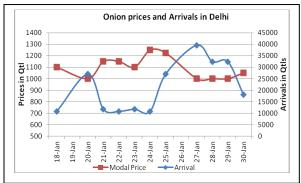
### **Onion Fundamentals:**

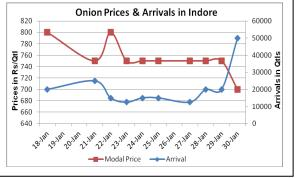
- Harvesting of late kharif onion has started from beginning of January and will continue till March end and may extend up to early April.
- As per state Government estimate, this year late kharif acreage is 1.28 lakh hectares. Normal acreage of late kharif onion is 95000 hectares.
- In Maharashtra transplanting of Rabi onion which has started from end of Nov and will continue till January end.
- Total production of late kharif onion is expected to be 22-23 Lakh ton with average yield of 20.10 ton/ha.
- Harvest timing of late kharif onion is as follows- Jan: 25-30%, Feb: 30-35%, March: 30-32% and April: 5-10%.
- In Delhi, wholesale modal prices are ranging in the range of Rs 800-Rs 1300/ quintal whereas retail prices
  are in the range of Rs 2200/ quintal.

### Onion wholesale Prices & Arrivals in Producing & Consumption Centers









(Source: AGRIWATCH)

### Onion Prices & Arrivals in Major Mandis as on 30.1.2014

Mandis	Nashik	Lasalgaon	Pimpalgaon	Niphad	Pune	Indore	Delhi	Bangalore
Price (Rs/Qtl)	800-1000	Closed	Closed	Closed	600-900	500-900	800-1300	800-1100
Arrivals (Qtl)	2000	Closed	Closed	Closed	12500	50000	18000	24000

#### Onion Prices & Arrivals in Major Mandis as on 29.1.2014

Mandis	Nashik	Lasalgaon	Pimpalgaon	Niphad	Pune	Indore	Delhi	Bangalore
Price (Rs/Qtl)	800-1000	800-1050	900-1100	500-970	650-900	500-1000	800-1200	900-1100
Arrivals (Qtl)	16000	14000	10000	24000	17500	20000	32400	20000

(Source: AGRIWATCH)





# **Market Intelligence System**

## **Daily Onion Report**

31 January 2014

## Onion Prices in major markets – Wholesale vs. Retail as on 30 January 2014

Min. Price			
(Rs/Qtl)	Max. Price (Rs/QtI)	Modal Price (Rs/Qtl)	Retail. Price (Rs/Qtl)
500	1300	900	1500
1100	1400	1200	2000
900	1100	1000	1600
1100	1300	1200	1700
1000	1250	1125	2000
1200	1400	1300	2000
925	1312	1118	2200
1300	1700	1500	2000
1300	1400	1350	2000
500	800	600	1200
800	900	860	1400
1200	1400	1300	1800
1450	1550	1500	2500
1000	1300	1150	1600
800	1100	950	1600
700	1300	1000	2200
800	1000	910	1200
1200	1300	1250	2000
700	900	800	1200
1100	1300	1175	1800
1600	1800	1700	2000
1900	2100	2000	2500
650	900	800	1600
1400	1650	1550	2200
	500 1100 900 1100 1000 1200 925 1300 1300 500 800 1200 1450 1000 800 700 800 1200 7100 1100 1600 1900 650	500       1300         1100       1400         900       1100         1100       1300         1000       1250         1200       1400         925       1312         1300       1700         1300       1400         500       800         800       900         1200       1400         1450       1550         1000       1300         800       1100         700       1300         800       1000         1200       1300         700       900         1100       1300         1600       1800         1900       2100         650       900	500       1300       900         1100       1400       1200         900       1100       1000         1100       1300       1200         1000       1250       1125         1200       1400       1300         925       1312       1118         1300       1700       1500         1300       1400       1350         500       800       600         800       900       860         1200       1400       1300         1450       1550       1500         1000       1300       1150         800       1100       950         700       1300       1000         800       1000       910         1200       1300       1250         700       900       800         1100       1300       1175         1600       1800       1700         1900       2100       2000         650       900       800

(Source: State Civil Supplies Dept)

### Disclaimer

The information contained in this document has been compiled by Agriwatch from sources believed to be reliable, such as NHB, Agmarknet, etc. and directly from traders in mandis. However, users of this data are requested to use the information with due caution and crosscheck with other sources. This document is not, and should not be construed as an offer to sell or buy any commodities. This document may not be reproduced, distributed or published without the express consent of SFAC



