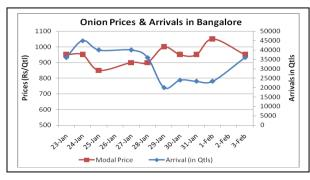
## **Market Intelligence System**

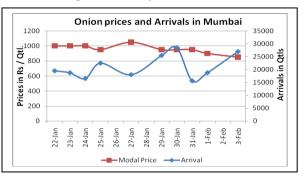
### **Daily Onion Report** 4 February 2014

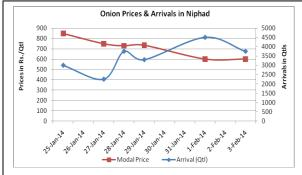
#### **Onion Fundamentals:**

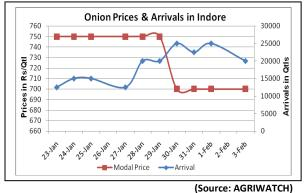
- Higher arrivals reported in Bangalore and Mumbai spot market on Monday.
- Harvesting of late kharif onion has started from beginning of January and will continue till March end and may extend up to early April.
- In Maharashtra transplanting of Rabi onion is almost completed with expected higher area by 20-25% compared to previous year during same time.
- Total production of late kharif onion is expected to be 22-23 Lakh ton with average yield of 20.10 ton/ha.
- Harvest timing of late kharif onion is as follows- Jan: 25-30%, Feb: 30-35%, March: 30-32% and April: 5-10%.
- In Delhi, wholesale modal prices are ranging in the range of Rs 800-Rs 1300/ quintal whereas retail prices are in the range of Rs 2200/ quintal.

#### Onion wholesale Prices & Arrivals in Producing & Consumption Centers









#### Onion Prices & Arrivals in Major Mandis as on 3.2.2014

Mandis Nashik Lasalgaon Pimpalgaon **Niphad** Pune Indore Delhi **Bangalore Price** 700-900 900-1050 300-900 600-850 500-900 800-1100 (Rs/Qtl) Arrivals (Qtl) 15000 18750 36000 20000 20000 36000

#### Onion Prices & Arrivals in Major Mandis as on 1.2.2014

Mandis	Nashik	Lasalgaon	Pimpalgaon	Niphad	Pune	Indore	Delhi	Bangalore		
Price (Rs/Qtl)	800-1000	Closed	Closed	300-900	Closed	500-900	700-1000	900-1200		
Arrivals (Qtl)	2000	Closed	Closed	24000	Closed	25000	36000	23400		

(Source: AGRIWATCH)





# **Market Intelligence System**

## Daily Onion Report 4 February 2014

Onion Prices in major markets – Wholesale vs. Retail as on 3 February 2014

Centre	Min. Price	Max. Price	Modal Price	Retail Price
AHMEDABAD	500	1200	850	1500
AMRITSAR	1100	1300	1200	2000
BANGALORE	700	1175	1050	1500
BARAUT	1300	1400	1350	1700
CHANDIGARH	1500	1750	1625	1800
CHENNAI	1200	1400	1300	2000
GANGATOK	1800	2200	2000	2500
GUWAHATI	1350	1450	1400	2000
JAIPUR	1000	1100	1060	1800
JAMMU	1200	1300	1250	1600
KOLKATA	1250	1450	1350	2000
LASALGAON	700	875	835	1350
LUCKNOW	1000	1200	1100	1400
MUMBAI	700	1000	850	1500
NASIK	850	1050	980	1250
PATNA	1200	1300	1250	2000
PIMPALGAON	500	929	750	1250
PUNE	650	850	750	1000
RANCHI	1000	1200	1180	1600
SHIMLA	1600	1800	1700	2000
SRINAGAR	2000	2200	2100	2500
SURAT	700	800	750	1500
TRIVANDRUM	1400	1650	1500	2000

(Source: State Civil Supplies Dept)

#### Disclaimer

The information contained in this document has been compiled by Agriwatch from sources believed to be reliable, such as NHB, Agmarknet, etc. and directly from traders in mandis. However, users of this data are requested to use the information with due caution and crosscheck with other sources. This document is not, and should not be construed as an offer to sell or buy any commodities. This document may not be reproduced, distributed or published without the express consent of SFAC



