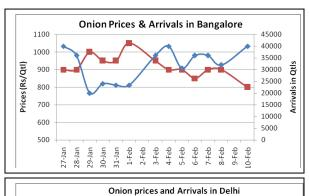
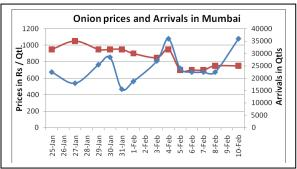
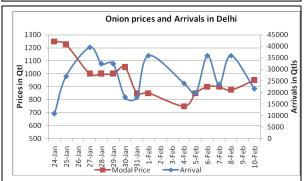
Onion Fundamentals:

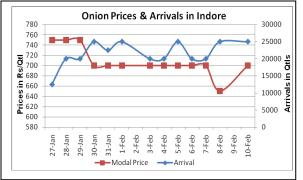
- Higher arrivals were reported in Mumbai and Bangalore market on Monday.
- Rabi crop arrivals may come to the market by March-April in all parts of the country. The Rabi crop is expected to be about 25% higher than the previous year.
- Sources revealed that, in 2013 -14, total onion production may touch 190 lakh tonne however, in 2012 13, it was 168 lakh tonne.
- In Delhi, wholesale modal prices are ranging in the range of Rs 750-Rs 900/ quintal whereas retail prices are in the range of Rs 1800/ quintal.
- In Maharashtra transplanting of Rabi onion is almost completed with expected higher area by 20-25% compared to previous year during same time.
- Total production of late kharif onion is expected to be 22-23 Lakh ton with average yield of 20.10 ton/ha.
- Harvest timing of late kharif onion is as follows- Jan: 25-30%, Feb: 30-35%, March: 30-32% and April: 5-10%.

Onion wholesale Prices & Arrivals in Producing & Consumption Centers









(Source: AGRIWATCH)

Onion Prices & Arrivals in Major Mandis as on 10.2.2014

Mandis	Nashik	Lasalgaon	Pimpalgaon	Niphad	Pune	Indore	Delhi	Bangalore
Price (Rs/Qtl)	400-800	700-800	600-745	300-750	650-750	500-900	700-1200	700-900
Arrivals (Qtl)	500	12000	12500	24000	31500	25000	21600	40000

Onion Prices & Arrivals in Major Mandis as on 8.2.2014

Mandis	Nashik	Lasalgaon	Pimpalgaon	Niphad	Pune	Indore	Delhi	Bangalore
Price (Rs/Qtl)	700-1000	Closed	Closed	300-800	Closed	500-800	700-1050	800-1000
Arrivals (Qtl)	2000	Closed	Closed	21600	Closed	25000	36000	32000

(Source: AGRIWATCH)





Market Intelligence System

Daily Onion Report 11 February 2014

Onion Prices in major markets - Wholesale vs. Retail as on 10 February 2014

C N -	Centre	Min.Price	Max.Price	Model Price	Retail Price	
S.No.		(Rs/QtI)	(Rs/QtI)	(Rs/QtI)	(Rs/QtI)	
1	AHMEDABAD	300	1100	700	1300	
2	AMRITSAR	900	1200	1100	2000	
3	BANGALORE	500	1000	700	1500	
4	CHANDIGARH	1000	1300	1150	1800	
5	CHENNAI	1000	1200	1100	1800	
6	DELHI	550	1200	860	2000	
7	GANGATOK	1500	2000	1800	2300	
8	JAIPUR	800	900	860	1500	
9	JAMMU	1100	1300	1200	1800	
10	KOLKATA	1200	1300	1250	2200	
11	LASALGAON	400	736	625	950	
12	LUCKNOW	950	1150	1050	1500	
13	MUMBAI	600	900	800	1000	
14	NASIK	850	950	910	1150	
15	PATNA	1050	1150	1100	1800	
16	PIMPALGAON	451	740	580	950	
17	PUNE	650	750	700	900	
18	RANCHI	1200	1500	1470	1800	
19	SURAT	500	600	550	1200	
20	TRIVENDRUM	1500	1600	1550	2000	

(Source: State Civil Supplies Dept)

Disclaimer

The information contained in this document has been compiled by Agriwatch from sources believed to be reliable, such as NHB, Agmarknet, etc. and directly from traders in mandis. However, users of this data are requested to use the information with due caution and crosscheck with other sources. This document is not, and should not be construed as an offer to sell or buy any commodities. This document may not be reproduced, distributed or published without the express consent of SFAC



