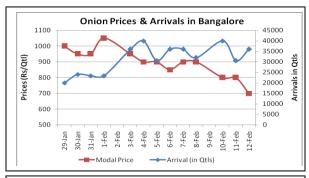
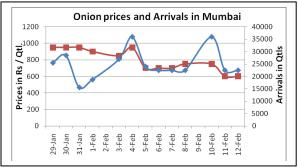
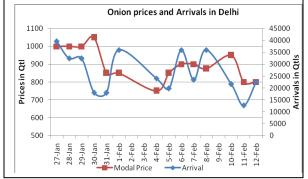
Onion Fundamentals:

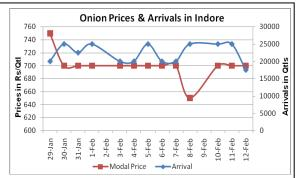
- Higher arrivals in some major domestic market put cap on prices.
- In Delhi, wholesale modal prices are ranging in the range of Rs 600-Rs 800/ quintal whereas retail price reported steady to Rs 2200/ quintal.
- Onion transplanting almost completed in major growing region.
- In Karnataka, Rabi sowing is almost completed in 28078 hectares of the total targeted area of 21967 hectares as on 03.02.2014 as compared to the last year 4191 hectares. In Chitradurga and Bijapur districts which are major producing region.
- Rabi crop arrivals may come to the market by March April in all parts of the country. The Rabi crop is expected to be about 25% higher than the previous year.
- Sources revealed that, in 2013 -14, total onion production may touch 190 lakh tonne however, in 2012 -13, it was 168 lakh tonne.

Onion wholesale Prices & Arrivals in Producing & Consumption Centers









(Source: AGRIWATCH)

Onion Prices & Arrivals in Major Mandis as on 12.2.2014

Mandis	Nashik	Lasalgaon	Pimpalgaon	Niphad	Pune	Indore	Delhi	Bangalore
Price (Rs/Qtl)	-	500-750	550-750	300-720	450-650	500-900	600-1000	600-800
Arrivals (Qtl)	-	8500	8750	20400	15000	17500	22500	36000

Onion Prices & Arrivals in Major Mandis as on 11.2.2014

Mandis	Nashik	Lasalgaon	Pimpalgaon	Niphad	Pune	Indore	Delhi	Bangalore
Price (Rs/Qtl)	-	600-800	550-750	300-750	400-700	500-900	700-900	700-900
Arrivals (Qtl)		7000	10000	24000	10000	25000	12600	30600

(Source: AGRIWATCH)





Market Intelligence System

Daily Onion Report

13 February 2014

Onion Prices in major markets - Wholesale vs. Retail as on 12 February 2014

Centre	Min. Price	Max. Price	Modal Price	Retail Price
AHMEDABAD	400	950	675	1200
AMRITSAR	850	1050	1000	1500
BANGALORE	400	900	700	1500
BHUBANESHWAR	950	1050	1000	1400
CHANDIGARH	1300	1500	1400	2200
CHENNAI	1200	1400	1300	2000
DELHI	550	1125	837	2200
GANGATOK	1400	1800	1600	2000
GUWAHATI	1350	1450	1400	2000
JAIPUR	900	1000	960	1600
JAMMU	1100	1300	1200	1600
LASALGAON	400	705	640	900
LUCKNOW	900	1100	1000	1500
MUMBAI	500	800	650	1000
NASIK	550	650	610	850
PATNA	1000	1100	1050	1600
PIMPALGAON	401	755	651	850
PUNE	650	750	700	900
RANCHI	1000	1300	1260	1600
SHIMLA	1500	1600	1550	2000
SRINAGAR	1500	1700	1600	2000
SURAT	500	600	550	1200

(Source: State Civil Supplies Dept)

Disclaimer

The information contained in this document has been compiled by Agriwatch from sources believed to be reliable, such as NHB, Agmarknet, etc. and directly from traders in mandis. However, users of this data are requested to use the information with due caution and crosscheck with other sources. This document is not, and should not be construed as an offer to sell or buy any commodities. This document may not be reproduced, distributed or published without the express consent of SFAC



