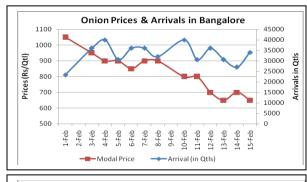
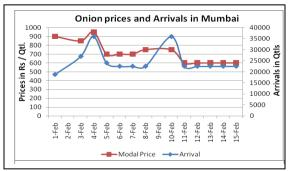
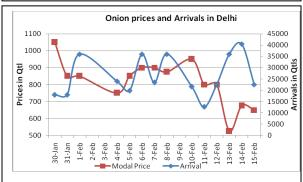
Onion Fundamentals:

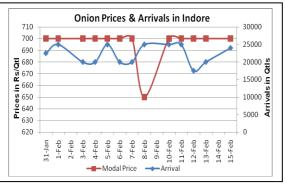
- Lower prices reported in Delhi and Bangalore market on Monday.
- Sources revealed that, minimum export price (MEP) for onion may be cut by another \$10-15 per tonne next week.
- Onion transplanting almost completed in major growing region.
- Onion has been sown in 0.12 lakh hectares in A.P as on 12th February 2014. Chilli sowing in Andhra Pradesh is going on in the districts like Guntur, Srikakulam, Kurnool, Anantapur, Mahabubnagar, Kadapa, Rangareddy, Nizamabad, Medak etc.
- In Karnataka, Rabi sowing is almost completed in 28078 hectares of the total targeted area of 21967 hectares as on 03.02.2014 as compared to the last year 4191 hectares. In Chitradurga and Bijapur districts which are major producing region.
- Rabi crop arrivals may come to the market by March April in all parts of the country. The Rabi crop is expected to be about 25% higher than the previous year.

Onion wholesale Prices & Arrivals in Producing & Consumption Centers









(Source: AGRIWATCH)

Onion Prices & Arrivals in Major Mandis as on 15.2.2014

Mandis	Nashik	Lasalgaon	Pimpalgaon	Niphad	Pune	Indore	Delhi	Bangalore
Price (Rs/Qtl)	400-650	Closed	Closed	200-625	Closed	500-900	500-800	500-800
Arrivals (Qtl)	600	-	-	14640	-	24000	22500	34000

Onion Prices & Arrivals in Major Mandis as on 14.2.2014

· · · · · · · · · · · · · · · · · · ·								
Mandis	Nashik	Lasalgaon	Pimpalgaon	Niphad	Pune	Indore	Delhi	Bangalore
Price (Rs/Qtl)	-	600-700	-	Closed	450-700	Closed	600-750	600-800
Arrivals (Qtl)	-	7000	-	Closed	18000	Closed	40500	27000

(Source: AGRIWATCH)





Market Intelligence System

Daily Onion Report 17 February 2014

Onion Prices in major markets - Wholesale vs. Retail as on 15 February 2014

Centre	Min Price	Max Price	Model Price	Retail Price
AHMEDABAD	400	800	600	1100
BHOPAL	500	600	550	800
CHANDIGARH	900	1200	1100	1700
CHENNAI	1200	1400	1300	2000
GANGATOK	1400	1800	1600	2000
GUWAHATI	1150	1250	1200	2000
JAIPUR	850	950	905	1550
JAMMU	900	1100	1000	1400
PATNA	1000	1100	1050	1600
RAIPUR	800	900	850	1500
RANCHI	1100	1200	1180	1600
SRINAGAR	1600	1700	1650	2000
TRIVENDRUM	1200	1400	1300	2000

(Source: State Civil Supplies Dept)

Disclaimer

The information contained in this document has been compiled by Agriwatch from sources believed to be reliable, such as NHB, Agmarknet, etc. and directly from traders in mandis. However, users of this data are requested to use the information with due caution and crosscheck with other sources. This document is not, and should not be construed as an offer to sell or buy any commodities. This document may not be reproduced, distributed or published without the express consent of SFAC



