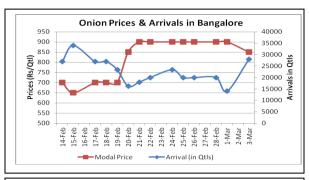
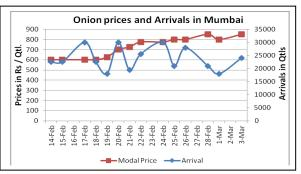
#### **Onion Fundamentals:**

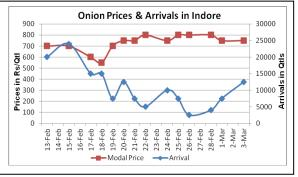
- In Delhi, onion is arriving in market majorly from Gujarat and Maharashtra region and from few parts of M.P and Rajasthan.
- In Bangalore, 40% of onion is arriving in market from Gulbarga and Chitradurga district. Rest 60% of onion is arriving in market from Maharashtra region.
- Onion from Maharashtra is able to fetch maximum price in the range of Rs 1000- Rs 1250/ quintal.
- According to sources, approximately 550 containers are being exported to Middle East and srilanka on a
  weekly basis from Mumbai port.

### Onion wholesale Prices & Arrivals in Producing & Consumption Centers









(Source: AGRIWATCH)

### Onion Prices & Arrivals in Major Mandis as on 3.3.2014

	Mandis	Nashik	Lasalgaon	Pimpalgaon	Niphad	Pune	Indore	Delhi	Bangalore
Pri	ice (Rs/QtI)	800-900	Closed	700-850	-	600-700	500-1000	700-1100	800-900
Ar	rivals (Qtl)	2000	Closed	15000	-	20000	12500	18000	28000

### Onion Prices & Arrivals in Major Mandis as on 1.3.2014

Mandis	Nashik	Lasalgaon	Pimpalgaon	Niphad	Pune	Indore	Delhi	Bangalore
Price (Rs/QtI)	800-900	Closed	Closed	Closed	Closed	500-1000	700-1300	800-1000
Arrivals (Qtl)	3000	Closed	Closed	Closed	Closed	7500	18000	14000

(Source: AGRIWATCH)





# **Market Intelligence System**

# **Daily Onion Report**

4 March 2014

## Onion Prices in major markets - Wholesale vs. Retail as on 3 March 2014

Centre	Min. Price	Max. Price	Modal Price	Retail Price
BANGALORE	650	1100	840	1500
BHOPAL	500	700	600	900
CHANDIGARH	750	1000	875	1500
CHENNAI	1200	1400	1300	1800
DELHI	925	1250	1087	2000
GANGATOK	2200	2600	2500	2800
GUWAHATI	1200	1300	1250	1800
JAIPUR	1000	1100	1060	1800
KOLKATA	1250	1375	1313	2200
LUCKNOW	1000	1200	1100	1500
MUMBAI	600	850	725	1000
NASIK	800	900	860	1100
PATNA	1200	1400	1300	2000
PIMPALGAON	300	860	780	900
PUNE	600	800	700	1000
RAIPUR	1000	1150	1100	1600
RANCHI	1000	1200	1175	1600
SHIMLA	1400	1600	1500	2000
SURAT	500	650	600	1200

(Source: State Civil Supplies Dept)

### Disclaimer

The information contained in this document has been compiled by Agriwatch from sources believed to be reliable, such as NHB, Agmarknet, etc. and directly from traders in mandis. However, users of this data are requested to use the information with due caution and crosscheck with other sources. This document is not, and should not be construed as an offer to sell or buy any commodities. This document may not be reproduced, distributed or published without the express consent of SFAC



