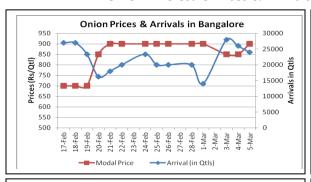
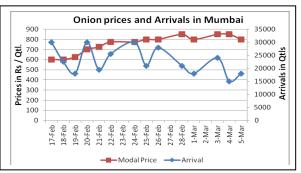
Onion Fundamentals:

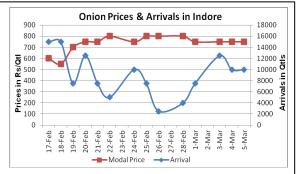
- Minimum Export Price (MEP) on onion has removed because of sharp reduction in onion prices and to boost onion export.
- In Delhi, onion is arriving in market majorly from Gujarat and Maharashtra region and from few parts of M.P and Rajasthan.
- In Bangalore, 40% of onion is arriving in market from Gulbarga and Chitradurga district. Rest 60% of onion is arriving in market from Maharashtra region.
- Onion from Maharashtra is able to fetch maximum price in the range of Rs 1000- Rs 1250/ quintal.
- According to sources, approximately 550 containers are being exported to Middle East and srilanka on a weekly basis from Mumbai port.

Onion wholesale Prices & Arrivals in Producing & Consumption Centers









(Source: AGRIWATCH)

Onion Prices & Arrivals in Major Mandis as on 5.3.2014

Mandis	Nashik	Lasalgaon	Pimpalgaon	Niphad	Pune	Indore	Delhi	Bangalore
Price (Rs/Qtl)	800-950	700-850	700-850	200-850	700-800	500-1000	700-1200	800-1000
Arrivals (Qtl)	1500	9000	8750	22200	15000	10000	28800	24000

Onion Prices & Arrivals in Major Mandis as on 4.3.2014

Mandis	Nashik	Lasalgaon	Pimpalgaon	Niphad	Pune	Indore	Delhi	Bangalore
Price (Rs/Qtl)	800-950	700-850	700-875	300-800	700-750	500-1000	500-1200	800-900
Arrivals (Qtl)	2000	12000	10000	24000	25000	10000	36000	26000

(Source: AGRIWATCH)





Onion Prices in major markets - Wholesale vs. Retail as on 5 March 2014

Centre	Min. Price	Max. Price	Modal Price	Retail Price
AHMEDABAD	500	1100	800	1300
BHOPAL	650	750	700	900
BHUBANESHWAR	1050	1150	1100	1300
CHANDIGARH	1000	1200	1100	2000
CHENNAI	1100	1300	1200	1800
DELHI	900	1250	1075	1800
GANGATOK	1800	2200	2000	2500
GUWAHATI	1300	1360	1330	2000
JAIPUR	900	1000	955	1600
JAMMU	1200	1400	1300	1800
KOLKATA	1300	1400	1350	2200
LASALGAON	400	857	760	1060
LUCKNOW	1000	1100	1050	1400
MUMBAI	600	900	750	1000
NASIK	800	900	860	1100
PATNA	1200	1300	1250	2000
PIMPALGAON	600	840	701	1040
PUNE	600	800	700	900
RANCHI	1050	1175	1100	1600
SHIMLA	1200	1400	1300	2000
SRINAGAR	1350	1600	1500	2000
SURAT	700	900	800	1600

(Source: State Civil Supplies Dept)

Disclaimer

The information contained in this document has been compiled by Agriwatch from sources believed to be reliable, such as NHB, Agmarknet, etc. and directly from traders in mandis. However, users of this data are requested to use the information with due caution and crosscheck with other sources. This document is not, and should not be construed as an offer to sell or buy any commodities. This document may not be reproduced, distributed or published without the express consent of SFAC



