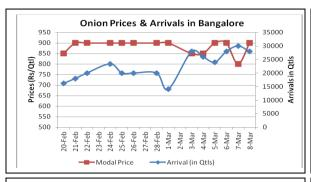
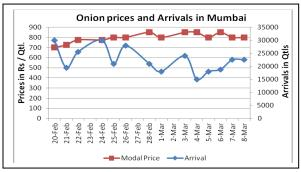
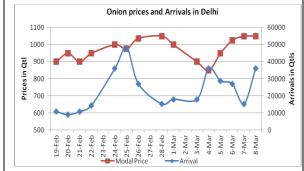
Onion Fundamentals:

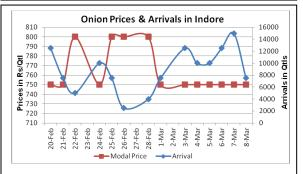
- Minimum Export Price (MEP) on onion has removed because of sharp reduction in onion prices and to boost onion export.
- As per IBIS (International Business Information System), approximately 98503 tons of processed and fresh
 onion has been exported in month of February.
- Across the country, prices of onion have increased in almost all the producing regions because of lower
 interest shown by farmers in harvesting onion crop due to lower prices which supported the prices as
 supply was slightly tight.
- According to sources, approximately 550 containers are being exported to Middle East and srilanka on a
 weekly basis from Mumbai port.

Onion wholesale Prices & Arrivals in Producing & Consumption Centers









(Source: AGRIWATCH)

Onion Prices & Arrivals in Major Mandis as on 8.3.2014

Mandis	Nashik	Lasalgaon	Pimpalgaon	Niphad	Pune	Indore	Delhi	Bangalore
Price (Rs/Qtl)	500-800	Closed	Closed	300-950	Closed	500-1000	800-1300	800-1000
Arrivals (Qtl)	2000	Closed	Closed	72000	Closed	7500	36000	28000

Onion Prices & Arrivals in Major Mandis as on 7.3.2014

Mandis	Nashik	Lasalgaon	Pimpalgaon	Niphad	Pune	Indore	Delhi	Bangalore
Price (Rs/Qtl)	600-800	700-900	750-850	Closed	700-900	500-1000	800-1300	700-900
Arrivals (Qtl)	2000	10000	6250	Closed	20000	15000	15300	30000

(Source: AGRIWATCH)





Onion Prices in major markets - Wholesale vs. Retail as on 8 March 2014

Centre	Min. Price	Max. Price	Modal Price	Retail Price
AHMEDABAD	500	1100	800	1300
BANGALORE	800	1000	900	1400
BHOPAL	800	1000	900	1100
CHENNAI	1200	1400	1300	1800
GANGATOK	1800	2200	2000	2500
GUWAHATI	1400	1500	1450	2000
JAIPUR	800	900	860	1400
LUCKNOW	1000	1300	1200	1600
NAGPUR	875	1200	1040	1600
NASIK	750	850	810	1050
PATNA	1100	1200	1150	1800
RAIPUR	950	1100	1040	1600
RANCHI	1018	1200	1150	1600
SHIMLA	1400	1600	1500	2000
SURAT	900	950	925	1600

(Source: State Civil Supplies Dept)

Disclaimer

The information contained in this document has been compiled by Agriwatch from sources believed to be reliable, such as NHB, Agmarknet, etc. and directly from traders in mandis. However, users of this data are requested to use the information with due caution and crosscheck with other sources. This document is not, and should not be construed as an offer to sell or buy any commodities. This document may not be reproduced, distributed or published without the express consent of SFAC



