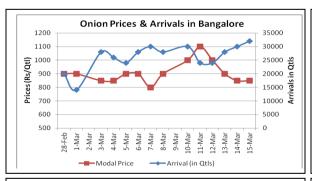
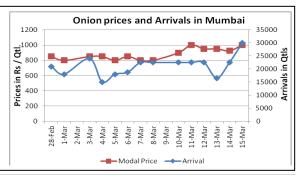
18 March 2014

Onion Fundamentals:

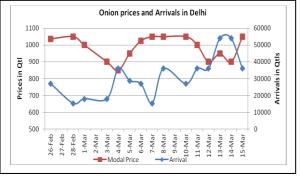
- In Lasalgaon, average arrivals are almost similar to previous week whereas modal prices have increased to Rs 820/ quintal from Rs 790/ quintal.
- In Bangalore, onion is arriving in market from local region (Gulbarga and Chitradurga districts) and Maharashtra region which are contributing approximately 50% each.
- In Delhi, onion crop is mainly coming from Gujarat, Maharashtra and Rajasthan which are contributing approximately 55%, 35% and 10% respectively to the total arrival.
- Minimum Export Price (MEP) on onion has removed because of sharp reduction in onion prices and to boost onion export.

Onion wholesale Prices & Arrivals in Producing & Consumption Centers









(Source: AGRIWATCH)

Onion Prices & Arrivals in Major Mandis as on 15.3.2014

Mandis	Nashik	Lasalgaon	Pimpalgaon	Niphad	Pune	Indore	Delhi	Bangalore
Price (Rs/Qtl)	900-1100	Closed	Closed	200-900	Closed	500-1000	900-1200	800-900
Arrivals (Qtl)	2000	Closed	Closed	24000	Closed	12500	36000	32000

Onion Prices & Arrivals in Major Mandis as on 14.3.2014

Mandis	Nashik	Lasalgaon	Pimpalgaon	Niphad	Pune	Indore	Delhi	Bangalore
Price (Rs/Qtl)	800-1000	700-950	800-950	Closed	700-900	500-1000	600-1200	800-900
Arrivals (Qtl)	1200	8700	6250	Closed	29230	12500	54000	30000

(Source: AGRIWATCH)





Onion Prices in major markets - Wholesale vs. Retail as on 15 March 2014

Centre	Min. Price (Rs/QtI)	Max. Price (Rs/QtI)	Modal Price (Rs/Qtl)	Retail Price (Rs/Qtl)
AHMEDABAD	500	1100	800	1300
BANGALORE	600	920	750	1400
BHUBANESHWAR	1300	1400	1350	1600
CHANDIGARH	1150	1400	1250	1800
CHENNAI	1200	1400	1300	1800
GANGATOK	2000	2400	2200	2600
JAIPUR	800	900	860	1400
JAMMU	1300	1400	1350	1800
KOLKATA	1150	1375	1263	2000
NAGPUR	750	1250	1000	1500
NASIK	800	900	860	1100
PATNA	1250	1350	1300	2000
RANCHI	1180	1250	1200	1600
SHIMLA	1600	1800	1700	2000
SRINAGAR	1600	1800	1700	2200
SURAT	800	1000	900	1500
TRIVANDRUM	1300	1500	1400	2000

(Source: State Civil Supplies Dept)

Disclaimer

The information contained in this document has been compiled by Agriwatch from sources believed to be reliable, such as NHB, Agmarknet, etc. and directly from traders in mandis. However, users of this data are requested to use the information with due caution and crosscheck with other sources. This document is not, and should not be construed as an offer to sell or buy any commodities. This document may not be reproduced, distributed or published without the express consent of SFAC



