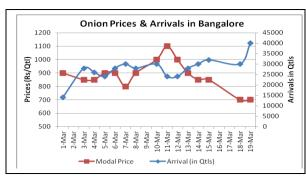
Market Intelligence System

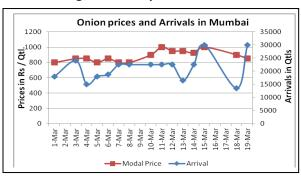
Daily Onion Report 20 March 2014

Onion Fundamentals:

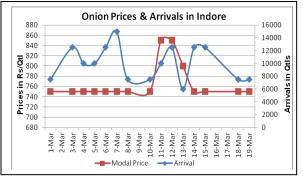
- Higher arrivals reported in Onion major market on Wednesday.
- In Bangalore, onion is arriving in market from local region (Gulbarga and Chitradurga districts) and Maharashtra region which are contributing approximately 50% each.
- In Delhi, onion crop is mainly coming from Gujarat, Maharashtra and Rajasthan which are contributing approximately 55%, 35% and 10% respectively to the total arrival.
- According to International Business Information services (IBIS) data as on 16.3.2014 approximately 60381 tons of processed and unprocessed onion has been exported in the month of March.
- In Lasalgaon, average arrivals are almost similar to previous week whereas modal prices have increased to Rs 820/ quintal from Rs 790/ quintal.
- Minimum Export Price (MEP) on onion has removed because of sharp reduction in onion prices and to boost onion export.

Onion wholesale Prices & Arrivals in Producing & Consumption Centers









(Source: AGRIWATCH)

Onion Prices & Arrivals in Major Mandis as on 19.3.2014

Mandis	Nashik	Lasalgaon	Pimpalgaon	Niphad	Pune	Indore	Delhi	Bangalore
Price (Rs/Qtl)	Closed	Closed	Closed	Closed	Closed	500-1000	500-1100	600-800
Arrivals (Qtl)	Closed	Closed	Closed	Closed	Closed	7500	54000	40000

Onion Prices & Arrivals in Major Mandis as on 18.3.2014

Mandis	Nashik	Lasalgaon	Pimpalgaon	Niphad	Pune	Indore	Delhi	Bangalore
Price (Rs/Qtl)	700-1000	700-850	800-900	200-900	600-850	500-1000	900-1200	600-800
Arrivals (Qtl)	1400	15000	7500	24000	20000	7500	45000	30000





Market Intelligence System

Daily Onion Report

20 March 2014 (Source: AGRIWATCH)

Onion Prices in major markets - Wholesale vs. Retail as on 19 March 2014

Centre	Min. Price	Max. Price	Modal Price	Retail Price
AHMEDABAD	500	800	650	1000
AMRITSAR	1000	1200	1100	1500
BHOPAL	700	800	750	900
BHUBANESHWAR	1100	1200	1150	1450
CHANDIGARH	1150	1400	1250	1800
CHENNAI	1100	1300	1200	1800
DELHI	1000	1375	1187	1600
GANGATOK	2000	2400	2200	2600
GUWAHATI	1250	1350	1300	2000
JAIPUR	850	950	905	1450
KOLKATA	1100	1300	1200	1800
LASALGAON	400	881	810	1100
LUCKNOW	1100	1300	1165	1600
MUMBAI	700	1050	875	1200
NASIK	800	900	860	1100
PATNA	1200	1300	1250	2000
PUNE	700	850	780	1000
RANCHI	1200	1280	1250	1600
SHIMLA	1600	1700	1650	2000
SURAT	900	1100	1000	1600

(Source: State Civil Supplies Dept)

Disclaimer

The information contained in this document has been compiled by Agriwatch from sources believed to be reliable, such as NHB, Agmarknet, etc. and directly from traders in mandis. However, users of this data are requested to use the information with due caution and crosscheck with other sources. This document is not, and should not be construed as an offer to sell or buy any commodities. This document may not be reproduced, distributed or published without the express consent of SFAC



