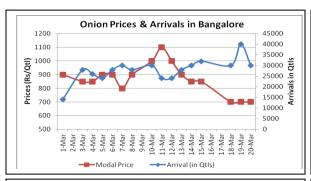
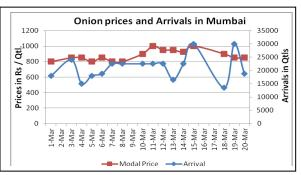
Onion Fundamentals:

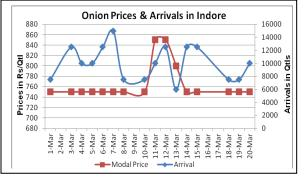
- Arrivals were reported down in Onion major market like Mumbai, Bangalore and Delhi on Thursday.
- As per State department in Maharashtra total Rabi acerage is 1.85 lakh hectares from which
 approximately 60,000 hectares of area is affected due to heavy rains and hailstorms in Maharashtra
 region.
- In Bangalore, onion is arriving in market from local region (Gulbarga and Chitradurga districts) and Maharashtra region which are contributing approximately 50% each.
- According to International Business Information services (IBIS) data as on 16.3.2014 approximately 60381 tons of processed and unprocessed onion has been exported in the month of March.
- In Lasalgaon, average arrivals are almost similar to previous week whereas modal prices have increased to Rs 800/ quintal from Rs 700/ quintal.

Onion wholesale Prices & Arrivals in Producing & Consumption Centers









(Source: AGRIWATCH)

Onion Prices & Arrivals in Major Mandis as on 20.3.2014

Mandis	Nashik	Lasalgaon	Pimpalgaon	Niphad	Pune	Indore	Delhi	Bangalore
Price (Rs/Qtl)	700-900	700-800	900-950	100-900	600-850	500-1000	1000-1200	600-800
Arrivals (Qtl)	2400	17000	5000	24000	20000	10000	45000	30000

Onion Prices & Arrivals in Major Mandis as on 19.3.2014

Mandis	Nashik	Lasalgaon	Pimpalgaon	Niphad	Pune	Indore	Delhi	Bangalore
Price (Rs/Qtl)	Closed	Closed	Closed	Closed	Closed	500-1000	500-1100	600-800
Arrivals (Qtl)	Closed	Closed	Closed	Closed	Closed	7500	54000	40000

(Source: AGRIWATCH)





Market Intelligence System

Daily Onion Report

21 March 2014

Onion Prices in major markets - Wholesale vs. Retail as on 20 March 2014

Centre	Min. Price	Max. Price	Modal Price	Retail Price
AHMEDABAD	500	1200	850	1400
AMRITSAR	950	1250	1150	1500
BANGALORE	600	800	700	1200
BHOPAL	600	800	700	900
BHUBANESHWAR	1150	1200	1175	1500
CHANDIGARH	1250	1500	1375	2000
CHENNAI	1200	1400	1300	1800
DELHI	950	1250	1100	1500
GANGATOK	2000	2400	2200	2600
GUWAHATI	1200	1300	1250	2000
JAIPUR	950	1050	1005	1600
JAMMU	1200	1400	1300	1800
LASALGAON	500	922	810	1200
LUCKNOW	1100	1360	1200	1600
MUMBAI	700	1050	875	1200
NASIK	820	900	870	1100
PATNA	1100	1200	1100	1800
PIMPALGAON	350	1002	840	1200
PUNE	750	850	800	1000
RAIPUR	1000	1150	1100	1800
RANCHI	1050	1300	1200	1600
SHIMLA	1700	1800	1750	2000
SRINAGAR	1300	1600	1500	2000

(Source: State Civil Supplies Dept)

Disclaimer

The information contained in this document has been compiled by Agriwatch from sources believed to be reliable, such as NHB, Agmarknet, etc. and directly from traders in mandis. However, users of this data are requested to use the information with due caution and crosscheck with other sources. This document is not, and should not be construed as an offer to sell or buy any commodities. This document may not be reproduced, distributed or published without the express consent of SFAC



