## **Market Intelligence System**

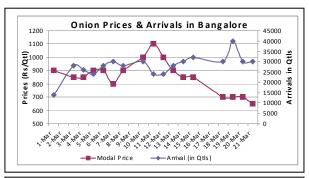
# **Daily Onion Report**

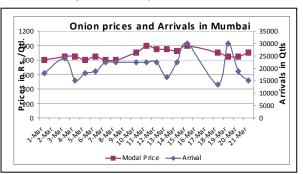
22 March 2014

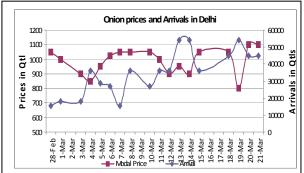
#### **Onion Fundamentals:**

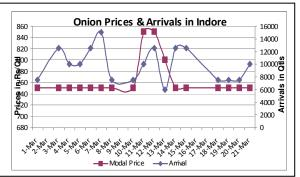
- Arrivals were reported down in Onion major market on Friday.
- As per State department in Maharashtra total Rabi acerage is 1.85 lakh hectares from which
  approximately 60,000 hectares of area is affected due to heavy rains and hailstorms in Maharashtra
  region.
- In Bangalore, onion is arriving in market from local region (Gulbarga and Chitradurga districts) and Maharashtra region which are contributing approximately 50% each.
- According to International Business Information services (IBIS) data as on 16.3.2014 approximately 60381 tons of processed and unprocessed onion has been exported in the month of March.

#### Onion wholesale Prices & Arrivals in Producing & Consumption Centers









(Source: AGRIWATCH)

#### Onion Prices & Arrivals in Major Mandis as on 21.3.2014

Mandis	Nashik	Lasalgaon	Pimpalgaon	Niphad	Pune	Indore	Delhi	Bangalore
Price (Rs/QtI)	Closed	Closed	Closed	Closed	500-750	Closed	1000- 1200	500-800
Arrivals (Qtl)	Closed	Closed	Closed	Closed	20000	Closed	45000	30000

#### Onion Prices & Arrivals in Major Mandis as on 20.3.2014

Mandis	Nashik	Lasalgaon	Pimpalgaon	Niphad	Pune	Indore	Delhi	Bangalore
Price (Rs/Qtl)	700-900	700-800	900-950	100-900	600-850	500-1000	1000- 1200	600-800
Arrivals (Qtl)	2400	17000	5000	24000	20000	10000	45000	30000

(Source: AGRIWATCH)

Onion Prices in major markets - Wholesale vs. Retail as on 21 March 2014



Small Farmers' Agribusiness Consortium



# **Market Intelligence System**

### **Daily Onion Report**

22 March 2014

Centre	Min. Price	Max. Price	Modal Price	Retail Price
AHMEDABAD	500	1100	800	1300
AMRITSAR	1000	1200	1100	1500
BANGALORE	500	850	650	1200
BARAUT	1400	1500	1450	1800
BHUBANESHWAR	1100	1200	1150	1400
CHENNAI	1100	1300	1200	1800
DEHRADUN	1100	1300	1200	2000
DELHI	950	1275	1112	1600
GANGATOK	2000	2400	2200	2600
GUWAHATI	1200	1300	1250	2000
JAIPUR	975	1025	1005	1550
JAMMU	1200	1300	1250	1800
KOLKATA	1100	1250	1175	1800
LUCKNOW	1100	1350	1200	1700
MUMBAI	700	1100	900	1000
NASIK	800	900	860	1100
PATNA	1050	1150	1100	1800
PUNE	700	800	750	1000
RANCHI	1100	1300	1230	1600
SHIMLA	1600	1800	1700	2000
SRINAGAR	1400	1500	1450	2000
SURAT	800	1000	900	1500
TRIVANDRUM	1300	1400	1350	2000

(Source: State Civil Supplies Dept)

#### Disclaimer

The information contained in this document has been compiled by Agriwatch from sources believed to be reliable, such as NHB, Agmarknet, etc. and directly from traders in mandis. However, users of this data are requested to use the information with due caution and crosscheck with other sources. This document is not, and should not be construed as an offer to sell or buy any commodities. This document may not be reproduced, distributed or published without the express consent of SFAC



