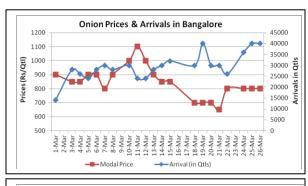
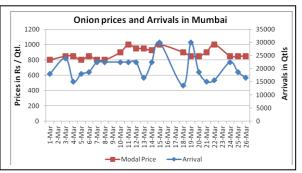
27 March 2014

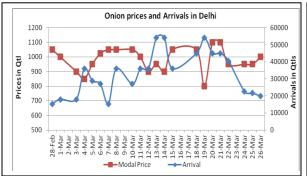
Onion Fundamentals:

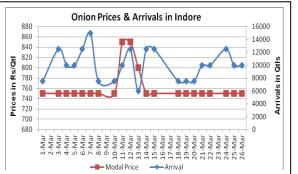
- Lower arrivals were reported in Onion major market on Wednesday.
- As per Agriwatch ongoing survey, in Nasik region early harvesting reported a minimum of 10 15 days because of higher water content. Rabi crop damaged reported in Nasik and Satara districts, yields were affected as compared to the last year. Farmers were reported Onion standing crop affected 30 – 40 percent in some particular districts due to recent rain.
- The Director General of Foreign Trade (DGFT) issued a notification to free onion exports by anyone. In
 earlier days Nafed was the only canalising agency till 1999. Further 12 State Trading Enterprises (STEs)
 along with Nafed were designated by the government as the canalising agencies for export of onion only.
- As per State department in Maharashtra total Rabi acerage is 1.85 lakh hectares from which approximately 60,000 hectares of area is affected due to heavy rains and hailstorms in Maharashtra region.

Onion wholesale Prices & Arrivals in Producing & Consumption Centers









(Source: AGRIWATCH)

Onion Prices & Arrivals in Major Mandis as on 26.3.2014

Mandis	Nashik	Lasalgaon	Pimpalgaon	Niphad	Pune	Indore	Delhi	Bangalore
Price (Rs/Qtl)	600-800	750-950	800-950	200-950	600-950	500-1000	700-1300	600-1000
Arrivals (Qtl)	500	12000	7500	24000	10000	10000	19800	40000

Onion Prices & Arrivals in Major Mandis as on 25.3.2014

Mandis	Nashik	Lasalgaon	Pimpalgaon	Niphad	Pune	Indore	Delhi	Bangalore
Price (Rs/Qtl)	800-950	700-900	-	200-900	500-900	500-1000	700-1200	700-900
Arrivals (Qtl)	2000	13000	-	30000	15000	10000	21600	40000

(Source: AGRIWATCH)





Market Intelligence System

Daily Onion Report

27 March 2014

Onion Prices in major markets - Wholesale vs. Retail as on 26 March 2014

Centre	Min. Price	Max. Price	Modal Price	Retail Price
AHMEDABAD	600	1100	850	1300
AMRITSAR	800	1000	900	1500
BANGALORE	500	850	675	1300
BHUBANESHWAR	1000	1100	1050	1400
CHANDIGARH	1250	1500	1400	2000
CHENNAI	1200	1400	1300	1800
GANGATOK	1500	2000	1800	2200
GUWAHATI	1150	1250	1200	2000
JAIPUR	900	1000	960	1500
JAMMU	1200	1300	1250	1800
LASALGAON	451	1021	905	1300
LUCKNOW	1100	1300	1200	1600
MUMBAI	700	1050	875	1200
NASIK	700	900	810	1100
PATNA	1000	1100	1050	1800
PIMPALGAON	300	951	701	1200
PUNE	750	850	800	1000
RANCHI	1080	1200	1175	1500
SHIMLA	1550	1750	1650	2000
SRINAGAR	1300	1600	1500	2000
SURAT	800	900	850	1400
TRIVANDRUM	1300	1500	1400	2000

(Source: State Civil Supplies Dept)

Disclaimer

The information contained in this document has been compiled by Agriwatch from sources believed to be reliable, such as NHB, Agmarknet, etc. and directly from traders in mandis. However, users of this data are requested to use the information with due caution and crosscheck with other sources. This document is not, and should not be construed as an offer to sell or buy any commodities. This document may not be reproduced, distributed or published without the express consent of SFAC



