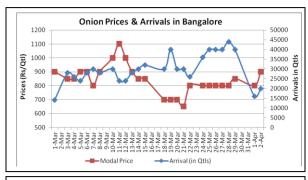
Market Intelligence System

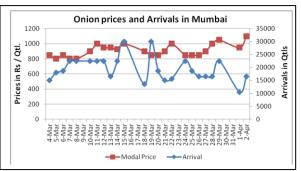
Daily Onion Report 3 April 2014

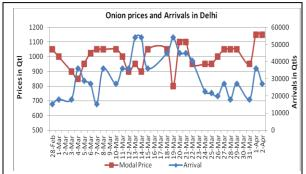
Onion Fundamentals:

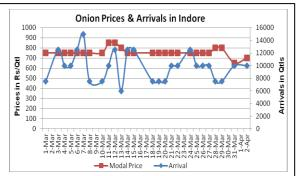
- Onion prices were reported down in major domestic market on Wednesday. Onion prices may likely to go up in coming days due to crop loss in MP and Maharashtra region.
- In Maharashtra state most of the market reported closed due to closing financial year. It will reopen from 4th April onwards.
- As per market information, from MP region like Shahjanpur, Gwalior after 20th April new arrivals likely to start.
- In Delhi market arrivals coming from Rajasthan and Gujarat region.
- As per Agriwatch ongoing survey, in Nasik region early harvesting reported a minimum of 10 15 days because of higher water content. Rabi crop damaged reported in Nasik and Satara districts, yields were affected as compared to the last year. Farmers were reported Onion standing crop affected 30 – 40 percent in some particular districts due to recent rain.

Onion wholesale Prices & Arrivals in Producing & Consumption Centers









(Source: AGRIWATCH)

Onion Prices & Arrivals in Major Mandis as on 2.4.2014

Mandis	Nashik	Lasalgaon	Pimpalgaon	Niphad	Pune	Indore	Delhi	Bangalore
Price (Rs/Qtl)	600-850	Closed	Closed	Closed	900-1000	500-900	1000-1300	800-1000
Arrivals (Qtl)	3000	Closed	Closed	Closed	10750	10000	27000	20000

Onion Prices & Arrivals in Major Mandis as on 1.4.2014

Mandis	Nashik	Lasalgaon	Pimpalgaon	Niphad	Pune	Indore	Delhi	Bangalore
Price (Rs/Qtl)	600-800	Closed	Closed	Closed	400-1000	Closed	1100-1200	600-1000
Arrivals (Qtl)	3000	Closed	Closed	Closed	7000	Closed	36000	16000

(Source: AGRIWATCH)





Market Intelligence System

Daily Onion Report

3 April 2014

Onion Prices in major markets - Wholesale vs. Retail as on 2 April 2014

Contro	Min.Price	Max.Price	Model Price	Retail Price
Centre	(Rs/QtI)	(Rs/QtI)	(Rs/QtI)	(Rs/QtI)
BANGALORE	600	1200	750	1600
BHUBANESHWAR	1000	1200	1100	1500
CHANDIGARH	900	1100	1000	1500
CHENNAI	1000	1400	1200	1800
GANGATOK	1500	2500	2000	2500
GUWAHATI	950	1050	1000	1800
JAIPUR	850	950	905	1400
JAMMU	1100	1300	1200	1600
KOLKATA	800	1050	925	1750
LUCKNOW	1100	1280	1200	1700
MUMBAI	800	1200	1000	1500
NASIK	800	900	860	1100
PATNA	950	1050	1000	1800
PUNE	900	1000	950	1200
RANCHI	1100	1300	1190	1600
SHIMLA	1500	1600	1550	2000
SRINAGAR	1200	1500	1300	1800
SURAT	750	1000	875	1500

(Source: State Civil Supplies Dept)

Disclaimer

The information contained in this document has been compiled by Agriwatch from sources believed to be reliable, such as NHB, Agmarknet, etc. and directly from traders in mandis. However, users of this data are requested to use the information with due caution and crosscheck with other sources. This document is not, and should not be construed as an offer to sell or buy any commodities. This document may not be reproduced, distributed or published without the express consent of SFAC



