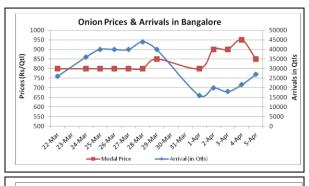
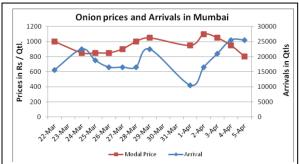
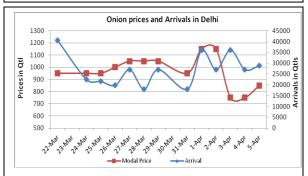
Onion Fundamentals:

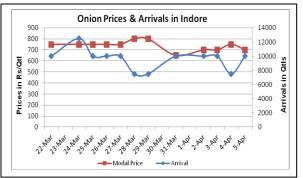
- In Delhi, onion is arriving in market from Rajasthan, M.P Gujarat and Maharashtra which are contributing approximately 15%, 5%, 10% and 70% respectively.
- In Ahmednagar, onion crop is less affected due to rains and hailstorms as compared to other districts like Dhule and Nashik.
- In Maharashtra, onion storage for this rabi season is expected to be comparatively lower than last year. Exact estimation are expected to be made once harvesting is complete
- As per market information, from MP region like Shahjanpur, Gwalior after 20th April new arrivals likely to start.
- As per Agriwatch ongoing survey, in Nasik region early harvesting reported a minimum of 10 15 days because of higher water content. Due to hailstorms and rains at later stage of harvesting crop.

Onion wholesale Prices & Arrivals in Producing & Consumption Centers









(Source: AGRIWATCH)

Onion Prices & Arrivals in Major Mandis as on 5.4.2014

Mandis	Nashik	Lasalgaon	Pimpalgaon	Niphad	Pune	Indore	Delhi	Bangalore
Price (Rs/Qtl)	-	Closed	Closed	Closed	Closed	500-900	500-1200	600-1100
Arrivals (Qtl)	-	Closed	Closed	Closed	Closed	10000	28800	27000

Onion Prices & Arrivals in Major Mandis as on 4.4.2014

Mandis	Nashik	Lasalgaon	Pimpalgaon	Niphad	Pune	Indore	Delhi	Bangalore
Price (Rs/Qtl)	600-1000	800-900	700-1000	Closed	700-1000	500-1000	500-1000	800-1100
Arrivals (Qtl)	1000	14000	6250	Closed	8000	7500	27000	21600

(Source: AGRIWATCH)





Market Intelligence System

Daily Onion Report 7 April 2014

Onion Prices in major markets - Wholesale vs. Retail as on 5 April 2014

Centre	Min. Price	Max. Price	Modal Price	Retail Price
BHUBANESHWAR	1000	1200	1100	1500
CHANDIGARH	900	1100	1000	1600
CHENNAI	1000	1400	1200	1800
GANGATOK	1800	2200	2000	2200
GUWAHATI	950	1050	1000	1800
HYDERABAD	500	700	600	900
JAIPUR	900	1000	960	1600
JAMMU	1400	1500	1450	1800
LUCKNOW	1060	1160	1100	1600
NASIK	600	800	710	1000
PATNA	1000	1100	1050	1800
RANCHI	1060	1185	1100	1500
SHIMLA	1600	1700	1650	2000
SRINAGAR	1350	1600	1500	2000

(Source: State Civil Supplies Dept)

Disclaimer

The information contained in this document has been compiled by Agriwatch from sources believed to be reliable, such as NHB, Agmarknet, etc. and directly from traders in mandis. However, users of this data are requested to use the information with due caution and crosscheck with other sources. This document is not, and should not be construed as an offer to sell or buy any commodities. This document may not be reproduced, distributed or published without the express consent of SFAC



