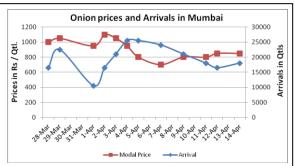
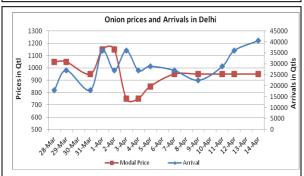
#### **Onion Fundamentals:**

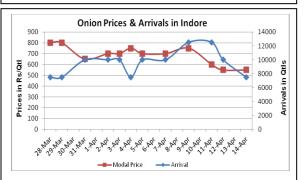
- In M.P, onion crop loss is expected to be 25-30% less compared to previous year because of rains/ hailstorms.
- In Maharashtra, Nashik district crop loss is expected to be approximately 40% compared to previous year because of unseasonal rains and hailstorms.
- In Delhi, onion is arriving in market from Rajasthan, M.P Gujarat and Maharashtra which are contributing approximately 15%, 5%, 10% and 70% respectively.
- In Maharashtra, onion storage for this rabi season is expected to be comparatively lower than last year. Exact estimation are expected to be made once harvesting is complete

### Onion wholesale Prices & Arrivals in Producing & Consumption Centers









(Source: AGRIWATCH)

#### Onion Prices & Arrivals in Major Mandis as on 14.4.2014

Mandis	Nashik	Lasalgaon	Pimpalgaon	Niphad	Pune	Indore	Delhi	Bangalore
Price (Rs/Qtl)	700-1100	Closed	Closed	Closed	500-900	200-900	700-1200	900-1100
Arrivals (Qtl)	1600	Closed	Closed	Closed	12500	7500	40500	27000

#### Onion Prices & Arrivals in Major Mandis as on 12.4.2014

Mandis	Nashik	Lasalgaon	Pimpalgaon	Niphad	Pune	Indore	Delhi	Bangalore
Price (Rs/Qtl)	500-1000	Closed	Closed	Closed	Closed	200-900	700-1200	900-1100
Arrivals (QtI)	10000	Closed	Closed	Closed	Closed	10000	36000	36000

(Source: AGRIWATCH)





# **Market Intelligence System**

# **Daily Onion Report**

14 April 2014

Onion Prices in major markets - Wholesale vs. Retail as on 12 April 2014

Centre	Min. Price (Rs/Qtl)	Max. Price (Rs/Qtl)	Modal Price (Rs/Qtl)	Retail Price (Rs/Qtl)
BANGALORE	700	900	800	1200
BHOPAL	600	700	650	800
BHUBANESHWAR	1100	1200	1150	1550
CHENNAI	1200	1400	1300	1800
JAIPUR	800	900	855	1400
JAMMU	1200	1400	1300	1800
NAGPUR	600	1150	875	1500
NASIK	650	950	820	1150
PATNA	1000	1100	1050	1600
RAIPUR	700	900	800	1400
RANCHI	1200	1340	1275	1600
SHIMLA	1600	1700	1650	2000
SRINAGAR	1700	1900	1800	2200

(Source: State Civil Supplies Dept)

## Disclaimer

The information contained in this document has been compiled by Agriwatch from sources believed to be reliable, such as NHB, Agmarknet, etc. and directly from traders in mandis. However, users of this data are requested to use the information with due caution and crosscheck with other sources. This document is not, and should not be construed as an offer to sell or buy any commodities. This document may not be reproduced, distributed or published without the express consent of SFAC



