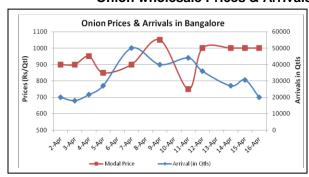
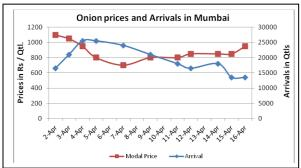
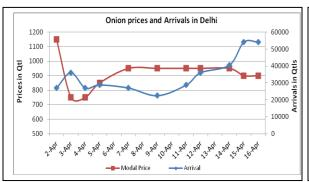
#### **Onion Fundamentals:**

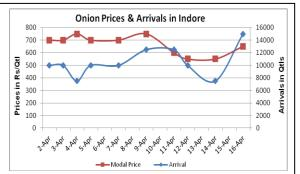
- Mostly Onion prices were reported up in major market on Wednesday.
- In Delhi, onion is arriving in market from Rajasthan, M.P Gujarat and Maharashtra which are contributing approximately 15%, 5%, 10% and 70% respectively.
- In Gujarat region, onion crop reported well, production increased as compared to the last year.
- In Maharashtra, onion storage capacity may be low in absence of good quality and export demand could be less.
- In Maharashtra, Nashik district crop loss is expected to be approximately 40% compared to previous year because of unseasonal rains and hailstorms.
- In Maharashtra, onion storage for this rabi season is expected to be comparatively lower than last year. Exact estimation are expected to be made once harvesting is complete

### Onion wholesale Prices & Arrivals in Producing & Consumption Centers









(Source: AGRIWATCH)

#### Onion Prices & Arrivals in Major Mandis as on 16.4.2014

Mandis	Nashik	Lasalgaon	Pimpalgaon	Niphad	Pune	Indore	Delhi	Bangalore
Price (Rs/QtI)	500-1000	400-1100	700-1300	951-1320	600-1100	300-1000	600-1200	900-1100
Arrivals (QtI)	1200	18200	7500	12000	7000	15000	54000	20000

## Onion Prices & Arrivals in Major Mandis as on 15.4.2014

• • • • • • • • • • • • • • • • • • • •	omon i noco a zanivalo mi major manalo ao on formetri							
Mandis	Nashik	Lasalgaon	Pimpalgaon	Niphad	Pune	Indore	Delhi	Bangalore
Price (Rs/QtI)	-	900-1100	1000-1200	1000-1200	500-1000	Closed	600-1200	900-1100
Arrivals (Qtl)	-	15000	10000	24000	7000	Closed	54000	30600

(Source: AGRIWATCH)





# **Market Intelligence System**

# Daily Onion Report 17 April 2014

Onion Prices in major markets - Wholesale vs. Retail as on 16 April 2014

Centre	Min.Price (Rs/QtI)	Max.Price (Rs/QtI)	Model Price (Rs/Qtl)	Retail Price (Rs/Qtl)
AHMEDABAD	400	1000	700	1200
BANGALORE	800	900	850	1400
BHUBANESHWAR	1050	1150	1100	1500
CHANDIGARH	1150	1300	1200	2000
CHENNAI	1200	1400	1300	1800
DELHI	1000	1350	1175	1600
GANGATOK	1500	2500	2000	2500
GUWAHATI	1250	1350	1300	2000
HYDERABAD	400	700	600	900
JAIPUR	900	1000	960	1600
JAMMU	1200	1250	1240	1600
LASALGAON	400	1390	900	1500
LUCKNOW	1250	1400	1300	2000
NASIK	650	1250	860	1550
PATNA	1050	1150	1100	1600
PIMPALGAON	400	1552	800	1650
PUNE	850	950	900	1100
RANCHI	1250	1380	1300	1800
SHIMLA	1500	1600	1550	2000
SRINAGAR	1500	1700	1600	2200
TRIVENDRUM	1400	1650	1500	2200

(Source: State Civil Supplies Dept)

# Disclaimer

The information contained in this document has been compiled by Agriwatch from sources believed to be reliable, such as NHB, Agmarknet, etc. and directly from traders in mandis. However, users of this data are requested to use the information with due caution and crosscheck with other sources. This document is not, and should not be construed as an offer to sell or buy any commodities. This document may not be reproduced, distributed or published without the express consent of SFAC



