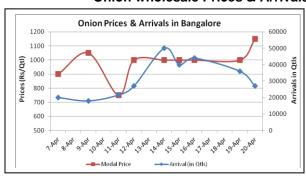
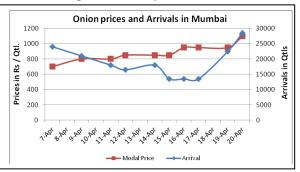
Onion Fundamentals:

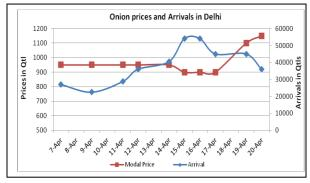
- Mostly Onion prices reported up in the domestic market on Tuesday.
- In M.P, total area for Rabi crop is approximately 1, 17000 hectare. So far it is expected that 10-15% of crop loss is expected but exact estimation is expected to be made after a couple of weeks.
- In Gujarat region, onion crop reported well, production increased as compared to the last year.
- In Maharashtra, onion storage for this Rabi season is expected to be comparatively lower than last year.

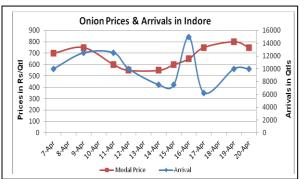
 Exact estimation is expected to be made once harvesting is complete.
- In Maharashtra, yield has declined this year compared to previous year which may lead to production like last year only. Yield was affected because of because of rains and hailstorms.

Onion wholesale Prices & Arrivals in Producing & Consumption Centers









(Source: AGRIWATCH)

Onion Prices & Arrivals in Major Mandis as on 21.4.2014

	on the oral and the major manage as on all made.							
Mandis	Nashik	Lasalgaon	Pimpalgaon	Niphad	Pune	Indore	Delhi	Bangalore
Price (Rs/Qtl)	500-1000	850-1300	800-1300	100-1300	-	500-1000	800-1500	800-1500
Arrivals (Qtl)	2400	9000	17500	48000	-	10000	36000	36000

Onion Prices & Arrivals in Major Mandis as on 19.4.2014

Official Frees & Arthread in Major Manais as on 151-1201-1								
Mandis	Nashik	Lasalgaon	Pimpalgaon	Niphad	Pune	Indore	Delhi	Bangalore
Price (Rs/Qtl)	-	Closed	Closed	200-1300	Closed	500-1100	700-1500	600-1400
Arrivals (Qtl)	-	Closed	Closed	36000	Closed	10000	45000	32400

(Source: AGRIWATCH)





Market Intelligence System

Daily Onion Report 22 April 2014

Onion Prices in major markets - Wholesale vs. Retail as on 21 April 2014

Centre	Min. Price	Max. Price	Modal Price	Retail Price
AHMEDABAD	500	1000	750	1200
AMRITSAR	1150	1350	1200	2000
BANGALORE	500	900	600	1400
CHANDIGARH	1000	1125	1063	2000
CHENNAI	1000	1800	1500	2200
DELHI	1050	1350	1200	2000
GANGATOK	1500	2500	2000	2400
GUWAHATI	1250	1350	1300	2000
HYDERABAD	300	600	400	800
JAIPUR	1000	1100	1060	1800
JAMMU	1300	1400	1350	1800
LASALGAON	251	1225	850	1450
LUCKNOW	1200	1400	1300	2000
MUMBAI	600	1300	950	2000
NAGPUR	600	1100	900	1600
NASIK	900	1100	1010	1300
PATNA	1000	1200	1100	1700
PIMPALGAON	400	1524	800	1725
PUNE	700	1000	850	1200
RANCHI	1240	1300	1275	1600
SHIMLA	1500	1600	1550	2000
SRINAGAR	1500	1800	1700	2200
TRIVANDRUM	1500	1650	1550	2200

(Source: State Civil Supplies Dept)

Disclaimer

The information contained in this document has been compiled by Agriwatch from sources believed to be reliable, such as NHB, Agmarknet, etc. and directly from traders in mandis. However, users of this data are requested to use the information with due caution and crosscheck with other sources. This document is not, and should not be construed as an offer to sell or buy any commodities. This document may not be reproduced, distributed or published without the express consent of SFAC



