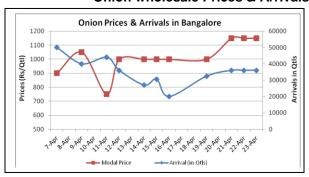
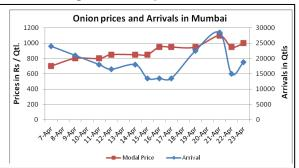
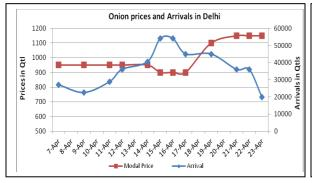
Onion Fundamentals:

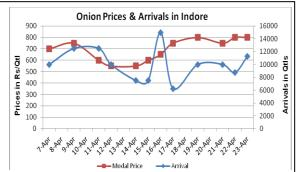
- Mostly Onion prices reported up in the domestic market on Wednesday.
- All India Rabi onion production is expected to be 90-95 lakh tons. Last year production was in the range
 of 85-90 lakh tons. Lower production of Rabi season in Maharashtra will be compensated by higher
 production in Gujarat and Karnataka.
- In M.P, total area for Rabi crop is approximately 1, 17000 hectare. So far it is expected that 10-15% of crop loss is expected but exact estimation is expected to be made after a couple of weeks.
- As per IBIS, approximately 20,610 tons of processed and fresh onion has been exported in month of April 2014 as on 13th April. It includes the exports which are exported through sea routes only and do not include exports through roads.

Onion wholesale Prices & Arrivals in Producing & Consumption Centers









(Source: AGRIWATCH)

Onion Prices & Arrivals in Major Mandis as on 23.4.2014

Mandis	Nashik	Lasalgaon	Pimpalgaon	Niphad	Pune	Indore	Delhi	Bangalore
Price (Rs/Qtl)	500-1000	900-1200	1000-1200	100-1200	600-1200	500-1100	800-1500	800-1500
Arrivals (Qtl)	1600	9000	12500	18000	9000	11250	19800	36000

Onion Prices & Arrivals in Major Mandis as on 22.4.2014

Mandis	Nashik	Lasalgaon	Pimpalgaon	Niphad	Pune	Indore	Delhi	Bangalore
Price (Rs/Qtl)	500-1100	800-1200	800-1300	200-1200	700-1050	500-1100	800-1500	800-1500
Arrivals (Qtl)	1600	7000	15000	30000	10000	8750	36000	36000

(Source: AGRIWATCH)





Market Intelligence System

Daily Onion Report 24 April 2014

Onion Prices in major markets - Wholesale vs. Retail as on 23 April 2014

Centre	Min.Price	Max.Price	Model.Price	Retail.Price
AHMEDABAD	500	1200	850	1400
AMRITSAR	1050	1250	1200	2000
BANGALORE	500	950	700	1400
CHANDIGARH	900	1100	1000	1600
CHENNAI	1000	1400	1200	2000
DELHI	1175	1425	1300	2000
GANGATOK	1500	2500	2000	2500
GUWAHATI	1500	1600	1550	2000
LASALGAON	200	1326	925	1530
LUCKNOW	1150	1350	1250	1900
MUMBAI	700	1200	1000	2000
NASIK	900	1100	1010	1300
PATNA	1400	1600	1500	2100
PIMPALGAON	350	1515	850	1720
PUNE	900	1200	1100	1500
RANCHI	1230	1290	1270	1600
SHIMLA	1400	1600	1500	2000

(Source: State Civil Supplies Dept)

Disclaimer

The information contained in this document has been compiled by Agriwatch from sources believed to be reliable, such as NHB, Agmarknet, etc. and directly from traders in mandis. However, users of this data are requested to use the information with due caution and crosscheck with other sources. This document is not, and should not be construed as an offer to sell or buy any commodities. This document may not be reproduced, distributed or published without the express consent of SFAC



