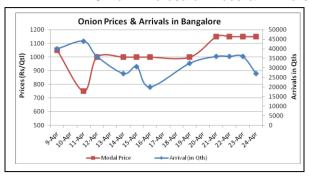
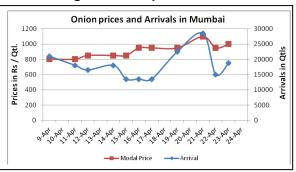
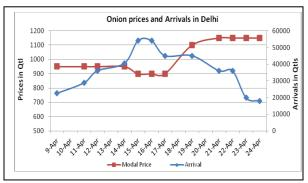
Onion Fundamentals:

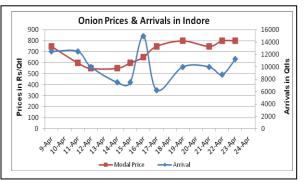
- All India Rabi onion production is expected to be 90-95 lakh tons. Last year production was in the range
 of 85-90 lakh tons. Lower production of Rabi season in Maharashtra will be compensated by higher
 production in Gujarat and Karnataka.
- In M.P, total area for Rabi crop is approximately 1, 17000 hectare. So far it is expected that 10-15% of crop loss is expected but exact estimation is expected to be made after a couple of weeks.
- As per IBIS, approximately 20,610 tons of processed and fresh onion has been exported in month of April 2014 as on 13th April. It includes the exports which are exported through sea routes only and do not include exports through roads.

Onion wholesale Prices & Arrivals in Producing & Consumption Centers









(Source: AGRIWATCH)

Onion Prices & Arrivals in Major Mandis as on 24.4.2014

Mandis	Nashik	Lasalgaon	Pimpalgaon	Niphad	Pune	Indore	Delhi	Bangalore
Price (Rs/Qtl)	Closed	Closed	Closed	Closed	700-1150	Closed	800-1500	800-1500
Arrivals (Qtl)	Closed	Closed	Closed	Closed	8000	Closed	18000	27000

Onion Prices & Arrivals in Major Mandis as on 23.4.2014

• • • • • • • • • • • • • • • • • • • •	co ca i a i i i i a i a	in major ma	1015 05 011 251 112					
Mandis	Nashik	Lasalgaon	Pimpalgaon	Niphad	Pune	Indore	Delhi	Bangalore
Price (Rs/Qtl)	500-1000	900-1200	1000-1200	100-1200	600-1200	500-1100	800-1500	800-1500
Arrivals (Qtl)	1600	9000	12500	18000	9000	11250	19800	36000

(Source: AGRIWATCH)





Market Intelligence System

Daily Onion Report

25 April 2014

Onion Prices in major markets - Wholesale vs. Retail as on 24 April 2014

Centre	Min. Price	Max. Price	Modal. Price	Retail. Price
AHMEDABAD	500	1100	800	1300
AMRITSAR	1100	1300	1200	2000
CHANDIGARH	875	1125	1000	1500
DEHRADUN	1250	1370	1315	2000
DELHI	1250	1450	1350	2000
JAMMU	1400	1500	1450	2000
LUCKNOW	1200	1400	1325	2000
PATNA	1500	1600	1550	2200
PUNE	1000	1200	1100	1500
RANCHI	1215	1275	1260	1600
SHIMLA	1300	1600	1450	2000
SRINAGAR	1600	1700	1650	2200

(Source: State Civil Supplies Dept)

Disclaimer

The information contained in this document has been compiled by Agriwatch from sources believed to be reliable, such as NHB, Agmarknet, etc. and directly from traders in mandis. However, users of this data are requested to use the information with due caution and crosscheck with other sources. This document is not, and should not be construed as an offer to sell or buy any commodities. This document may not be reproduced, distributed or published without the express consent of SFAC



