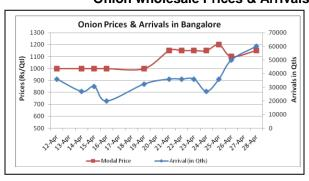
# **Market Intelligence System**

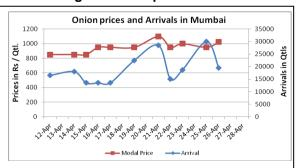
# Daily Onion Report 29 April 2014

#### **Onion Fundamentals:**

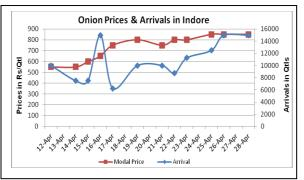
- Total rabi onion production is expected to be in the range of 95-100 lakh tons. Onion sowing and production prospects in next Kharif season will build the sentiment further.
- Average yield in Maharashtra is estimated to be near 13-14 ton/ha after considering crop damage.
- Storage in Maharashtra will be clear by end of May month as farmers were not ready to store much at this time due to higher water content and upper layer of onion bulb being damaged.
- In Karnataka, Gujarat and other smaller states production is higher this year. Lower production in Maharashtra seems to be compensated by higher supply from other major states.
- In Lasalgaon and Pimpalgaon market prices are hovering in the range of Rs 900 to Rs 1400/ quintal and expected to rise further.

## Onion wholesale Prices & Arrivals in Producing & Consumption Centers









(Source: AGRIWATCH)

### Onion Prices & Arrivals in Major Mandis as on 28.4.2014

Mandis	Nashik	Lasalgaon	Pimpalgaon	Niphad	Pune	Indore	Delhi	Bangalore
Price (Rs/Qtl)	500-1100	900-1200	1000-1400	400-1400	700-1200		700-1500	800-1500
Arrivals (Qtl)	2400	7000	22500	48000	8500		36000	60000

### Onion Prices & Arrivals in Major Mandis as on 26.4.2014

Mandis	Nashik	Lasalgaon	Pimpalgaon	Niphad	Pune	Indore	Delhi	Bangalore
Price (Rs/Qtl)	500-1100	Closed	Closed	100-1350	Closed	500-1200	800-1200	800-1250
Arrivals (Qtl)	1000	Closed	Closed	48000	Closed	15000	18000	19500

(Source: AGRIWATCH)





Onion Prices in major markets - Wholesale vs. Retail as on 28 April 2014

Centre	Min. Price (Rs/Qtl)	Max. Price (Rs/Qtl)	Modal Price (Rs/Qtl)	Retail Price (Rs/Qtl)	
AHMEDABAD	500	1100	800	1300	
AMRITSAR	1050	1225	1175	1800	
BANGALORE	300	700	500	1600	
CHANDIGARH	1000	1250	1125	1800	
CHENNAI	1400	1600	1500	2000	
GUWAHATI	1550	1600	1575	2000	
HYDERABAD	500	700	600	900	
JAIPUR	950	1050	1005	1700	
JAMMU	1300	1400	1350	2000	
KOLKATA	1250	1375	1313	2000	
LASALGAON	351	1414	900	1620	
LUCKNOW	1250	1450	1325	2000	
MUMBAI	800	1350	1075	2000	
NASIK	1000	1200	1110	1400	
PATNA	1300	1600	1450	2000	
PIMPALGAON	600	1710	1100	1900	
PUNE	1000	1200	1100	1500	
RAIPUR	1000	1200	1150	1800	
RANCHI	1200	1350	1300	1600	
SRINAGAR	1500	1700	1600	2000	

(Source: State Civil Supplies Dept)

## Disclaimer

The information contained in this document has been compiled by Agriwatch from sources believed to be reliable, such as NHB, Agmarknet, etc. and directly from traders in mandis. However, users of this data are requested to use the information with due caution and crosscheck with other sources. This document is not, and should not be construed as an offer to sell or buy any commodities. This document may not be reproduced, distributed or published without the express consent of SFAC



