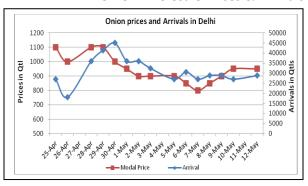
# **Market Intelligence System**

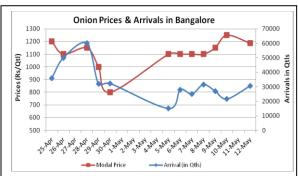
## Daily Onion Report 13 May 2014

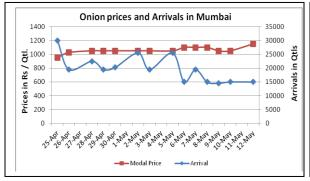
#### **Onion Fundamentals:**

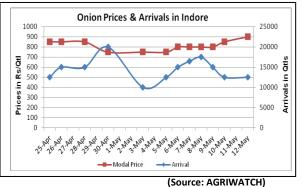
- Firm sentiment witnessed in Onion domestic market on Monday.
- In benchmark market of Lasalgaon, prices are hovering in the range of Rs 800- Rs 1490/ quintal from last 4-5 days and expected to increase further.
- In Delhi, 50% of onion is arriving in market from Rajasthan, 30% from Madhya Pradesh and rest 20% from Maharashtra and Gujarat.
- In Indore (M.P), prices are hovering in the range of Rs 500 to Rs 1200/ quintal. Prices are expected to rise ahead because of crop loss in M.P which is approximately 10-15%.
- Storage in Maharashtra will be clear by end of May month as farmers were not ready to store much at this time due to higher water content and upper layer of onion bulb being damaged.

## Onion wholesale Prices & Arrivals in Producing & Consumption Centers









Onion Prices & Arrivals in Major Mandis as on 12.5.2014

**Mandis** Nashik Delhi Lasalgaon **Pimpalgaon Niphad Pune** Indore Bangalore Price (Rs/Qtl) 800-1100 300-1490 350-1870 200-1300 800-1200 500-1300 700-1200 975-1400 Arrivals (Qtl) 1400 12500 28800 11580 12500 30000 12500 30600

Onion Prices & Arrivals in Major Mandis as on 10.5.2014

Official Trices & Arrivals in Major Manais as on 10.5.2014								
Mandis	Nashik	Lasalgaon	Pimpalgaon	Niphad	Pune	Indore	Delhi	Bangalore
Price (Rs/Qtl)	800-1200	Closed	Closed	Closed	Closed	500-1200	700-1200	1000-1500
Arrivals (Qtl)	1600	Closed	Closed	Closed	Closed	12500	27000	21600

(Source: AGRIWATCH)





## Onion Prices in major markets - Wholesale vs. Retail as on 12 May 2014

			(Source: State Civil Supplies Dept)		
Centre	Min.Price	Max.Price	Model.Price	Retail.Price	
AHMEDABAD	400	1200	800	1400	
AMRITSAR	900	1100	1000	1800	
BANGALORE	1000	1200	1100	1500	
BHOPAL	600	800	700	1000	
CHANDIGARH	800	1000	900	1800	
CHENNAI	1600	2000	1800	2400	
DELHI	1000	1500	1250	2000	
GANGATOK	1400	1800	1600	2000	
JAIPUR	875	925	905	1450	
JAMMU	1400	1500	1450	2000	
LASALGAON	300	1371	975	1600	
LUCKNOW	1200	1500	1350	2000	
MUMBAI	600	1400	1000	2000	
NASIK	1100	1200	1160	1400	
PATNA	1100	1300	1200	2000	
PIMPALGAON	350	1870	1051	2080	
PUNE	1000	1400	1200	1600	
RAIPUR	800	1000	950	1500	
RANCHI	1080	1260	1200	1500	
SHIMLA	1800	2000	1900	2400	
SRINAGAR	2000	2200	2100	2500	
TRIVENDRUM	1800	2000	1900	2600	

#### Disclaimer

The information contained in this document has been compiled by Agriwatch from sources believed to be reliable, such as NHB, Agmarknet, etc. and directly from traders in mandis. However, users of this data are requested to use the information with due caution and crosscheck with other sources. This document is not, and should not be construed as an offer to sell or buy any commodities. This document may not be reproduced, distributed or published without the express consent of SFAC



