Market Intelligence System

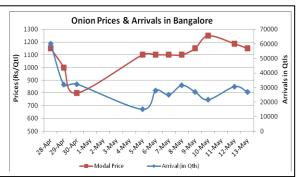
Daily Onion Report 15 May 2014

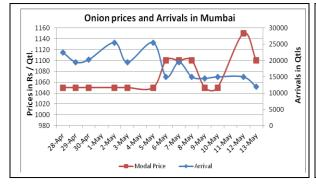
Onion Fundamentals:

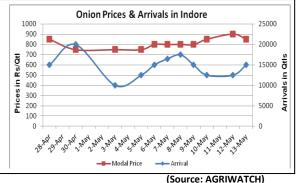
- Weak sentiment witnessed in Onion domestic market on Thursday.
- All India, rabi onion storage is expected to be less this year compared to previous year because shelf life
 of onion have declined this year to higher content of water in onion crop which was due to unseasonal
 rains and hailstorms.
- In benchmark market of Lasalgaon, prices are hovering in the range of Rs 800- Rs 1490/ quintal from last 4-5 days and expected to increase further.
- In Indore (M.P), prices are hovering in the range of Rs 500 to Rs 1200/ quintal. Prices are expected to rise ahead because of crop loss in M.P which is approximately 10-15%.
- Storage in Maharashtra will be clear by end of May month as farmers were not ready to store much at this time due to higher water content and upper layer of onion bulb being damaged.

Onion wholesale Prices & Arrivals in Producing & Consumption Centers









Onion Prices & Arrivals in Major Mandis as on 13.5.2014

Mandis Nashik **Niphad Pune Indore** Delhi **Bangalore** Lasalgaon Pimpalgaon Price (Rs/Qtl) 800-1200 900-1100 100-1500 700-1200 500-1200 600-1100 900-1400 150-1500 Arrivals (Qtl) 2400 14000 11250 30000 11000 15000 27000 27000

Onion Prices & Arrivals in Major Mandis as on 12.5.2014

Mandis	Nashik	Lasalgaon	Pimpalgaon	Niphad	Pune	Indore	Delhi	Bangalore
Price (Rs/Qtl)	800-1100	300-1490	350-1870	200-1300	800-1200	500-1300	700-1200	975-1400
Arrivals (Qtl)	1400	11580	12500	30000	12500	12500	28800	30600

(Source: AGRIWATCH)





Onion Prices in major markets - Wholesale vs. Retail as on 13 May 2014

Centre	Min.Price	Max.Price	Model.Price	Retail.Price
AHMEDABAD	500	1250	875	1500
BANGALORE	600	800	700	1300
BHUBANESHWAR	1400	1600	1500	1800
CHANDIGARH	750	875	813	1600
CHENNAI	1600	2000	1800	2400
GANGATOK	1500	2000	1800	2000
JAMMU	1400	1600	1500	2000
KOLKATA	1263	1400	1332	2200
LASALGAON	300	1511	1015	1700
LUCKNOW	1200	1600	1400	2000
MUMBAI	700	1400	1050	2000
NASIK	1100	1300	1210	1500
PATNA	1200	1400	1300	2000
PIMPALGAON	400	1722	1100	1925
PUNE	1100	1500	1300	2000
RANCHI	1000	1200	1175	1500
SRINAGAR	2100	2250	2200	2500
TRIVENDRUM	1750	2000	1850	2600

(Source: State Civil Supplies Dept)

Disclaimer

The information contained in this document has been compiled by Agriwatch from sources believed to be reliable, such as NHB, Agmarknet, etc. and directly from traders in mandis. However, users of this data are requested to use the information with due caution and crosscheck with other sources. This document is not, and should not be construed as an offer to sell or buy any commodities. This document may not be reproduced, distributed or published without the express consent of SFAC



