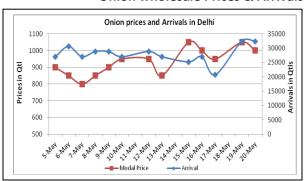
Market Intelligence System

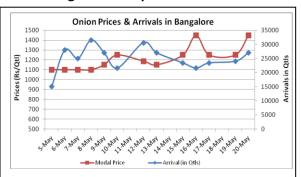
Daily Onion Report 21 May 2014

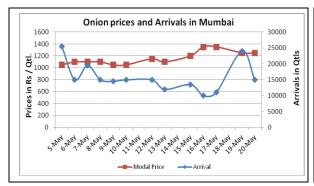
Onion Fundamentals:

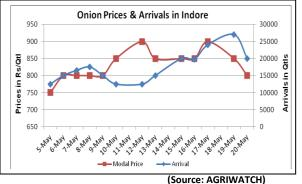
- Mixed sentiment witnessed in Onion domestic market on Tuesday.
- In benchmark market of Lasalgaon, model prices reported Rs.1100/- per qtl which was increasing as compared to the previous days.
- Onion prices likely to go up due to shortage of supply. Onion traders expect lower production amid poor quality arrivals might support the bullish sentiment in coming days.
- In Kanpur domestic market higher Onion demand coming from Assam and West Bengal region and Bangladesh.
- All India, rabi onion storage is expected to be less this year compared to previous year because shelf life
 of onion have declined this year to higher content of water in onion crop which was due to unseasonal
 rains and hailstorms.

Onion wholesale Prices & Arrivals in Producing & Consumption Centers









Onion Prices & Arrivals in Major Mandis as on 20.5.2014

Mandis	Nashik	Lasalgaon	Pimpalgaon	Niphad	Pune	Indore	Delhi	Bangalore
Price (Rs/Qtl)	700-1200	900-1300	400-1720	400-1400	1000-1200	300-1300	800-1200	1200-1700
Arrivals (Qtl)	2000	15000	17500	30000	10000	20000	32400	27000

Onion Prices & Arrivals in Major Mandis as on 19.5.2014

Mandis	Nashik	Lasalgaon	Pimpalgaon	Niphad	Pune	Indore	Delhi	Bangalore
Price (Rs/Qtl)	700-1100	800-1200	500-1800	300-1500	900-1400	500-1200	800-1300	1000-1500
Arrivals (Qtl)	1800	15000	16250	30000	11000	27000	32400	24000

(Source: AGRIWATCH)





Market Intelligence System

Daily Onion Report 21 May 2014

Onion Prices in major markets - Wholesale vs. Retail as on 20 May 2014

Centre	Min.Price	Max.Price	Model.Price	Retail.Price
AHMEDABAD	500	1300	900	1500
AMRITSAR	1100	1300	1200	2000
BHOPAL	800	1000	900	1200
CHANDIGARH	900	1100	1000	2000
CHENNAI	1400	1600	1500	2000
DELHI	1050	1450	1250	2000
GUWAHATI	1750	1850	1800	2200
JAIPUR	850	950	905	1500
JAMMU	1500	1600	1550	2000
KOLKATA	1450	1625	1538	2600
LASALGAON	401	1401	1050	1600
LUCKNOW	1200	1400	1300	2000
MUMBAI	1000	1600	1300	2000
NASIK	1100	1600	1460	1800
PATNA	1400	1500	1450	2000
PIMPALGAON	400	1381	951	1650
PUNE	1100	1400	1300	1800
RANCHI	1080	1200	1150	1500
SHIMLA	1600	1800	1700	2000
SRINAGAR	1500	1800	1700	2200

(Source: State Civil Supplies Dept)

Disclaime

The information contained in this document has been compiled by Agriwatch from sources believed to be reliable, such as NHB, Agmarknet, etc. and directly from traders in mandis. However, users of this data are requested to use the information with due caution and crosscheck with other sources. This document is not, and should not be construed as an offer to sell or buy any commodities. This document may not be reproduced, distributed or published without the express consent of SFAC



