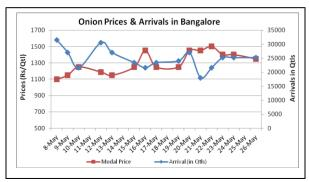
Market Intelligence System

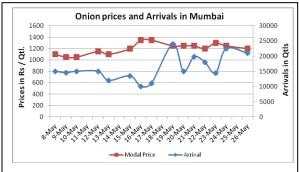
Daily Onion Report 27 May 2014

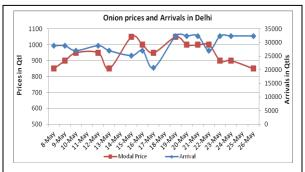
Onion Fundamentals:

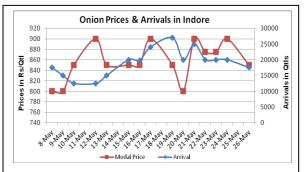
- In benchmark market of Lasalgaon, model prices reported Rs.950/- per qtl.
- Buyers were reported active in the domestic market, exporters demand found for good quality material.
- Onion prices likely to go up due to shortage of supply. Onion traders expect lower production amid poor quality arrivals might support the bullish sentiment in coming days.
- In Kanpur domestic market higher Onion demand coming from Assam and West Bengal region and Bangladesh.
- All India, rabi onion storage is expected to be less this year compared to previous year because shelf life
 of onion have declined this year to higher content of water in onion crop which was due to unseasonal
 rains and hailstorms.

Onion wholesale Prices & Arrivals in Producing & Consumption Centers









(Source: AGRIWATCH)

Onion Prices & Arrivals in Major Mandis as on 26.5.2014

Mandis	Nashik	Lasalgaon	Pimpalgaon	Niphad	Pune	Indore	Delhi	Bangalore
Price (Rs/Qtl)	800- 1400	800-1100	500-1750	300-1600	700-1400	500-1200	700- 1000	1200-1500
Arrivals (Qtl)	3000	15000	19000	30000	8000	17500	32400	25200

Onion Prices & Arrivals in Major Mandis as on 24.5.2014

Mandis	Nashik	Lasalgaon	Pimpalgaon	Niphad	Pune	Indore	Delhi	Bangalore
Price (Rs/Qtl)	700-1200	Closed	Closed	200-1300	Closed	500-1300	700-1100	1200-1600
Arrivals (Qtl)	1600	Closed	Closed	30000	Closed	20000	32400	25200

(Source: AGRIWATCH)





Onion Prices in major markets - Wholesale vs. Retail as on 26 May 2014

Centre	Min. Price	Max. Price	Modal. Price	Retail. Price
AMRITSAR	950	1250	1150	2000
CHANDIGARH	1000	1200	1100	2000
CHENNAI	1600	1800	1700	2400
DELHI	1000	1375	1187	2000
GANGATOK	1600	2200	2000	2400
GUWAHATI	1900	2100	2000	2800
JAMMU	1500	1600	1550	2000
LASALGAON	300	1260	925	1460
LUCKNOW	1300	1400	1350	2000
MUMBAI	900	1600	1250	2000
NAGPUR	675	1125	900	1500
NASIK	1200	1800	1660	2050
PATNA	1200	1600	1400	2000
PIMPALGAON	525	1750	850	1950
PUNE	1000	1300	1150	2000
RAIPUR	900	1200	1100	1600
RANCHI	1180	1240	1190	1500
SHIMLA	1500	1900	1700	2000
SRINAGAR	1600	1800	1700	2500
TRIVANDRUM	1700	2000	1800	2500

(Source: State Civil Supplies Dept)

Disclaimer

The information contained in this document has been compiled by Agriwatch from sources believed to be reliable, such as NHB, Agmarknet, etc. and directly from traders in mandis. However, users of this data are requested to use the information with due caution and crosscheck with other sources. This document is not, and should not be construed as an offer to sell or buy any commodities. This document may not be reproduced, distributed or published without the express consent of SFAC



