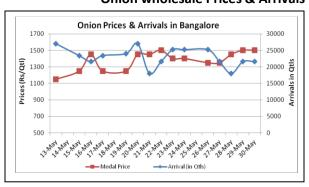
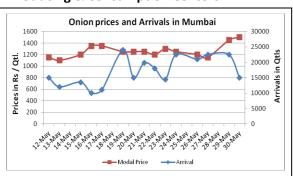
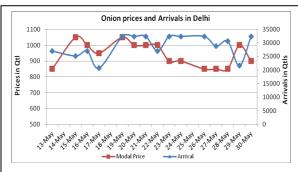
#### **Onion Fundamentals:**

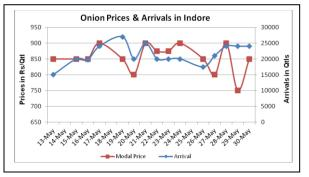
- Total Rabi onion production is expected to be in the range of 95-100 lakh tons. Onion sowing and production prospects in next Kharif season will build the sentiment further.
- In benchmark market of Lasalgaon, model prices reported Rs.1010/- per quintal which is approximately 10% higher than previous week. Arrivals are also increasing which suggest that market is firm ahead.
- Onion prices likely to go up due to shortage of supply. Onion traders expect lower production amid poor quality arrivals might support the bullish sentiment in coming days.
- In Kanpur domestic market higher Onion demand coming from Assam and West Bengal region and Bangladesh.

## **Onion wholesale Prices & Arrivals in Producing & Consumption Centers**









(Source: AGRIWATCH)

### Onion Prices & Arrivals in Major Mandis as on 30.5.2014

Mandis	Nashik	Lasalgaon	Pimpalgaon	Niphad	Pune	Indore	Delhi	Bangalore
Price (Rs/Qtl)	250-1100	900-1100	NR	300-1550	800-1400	500-1200	700-1100	1200-1800
Arrivals (Qtl)	800	17000		17500	8000	24000	32400	21600

# Onion Prices & Arrivals in Major Mandis as on 29.5.2014

Mandis	Nashik	Lasalgaon	Pimpalgaon	Niphad	Pune	Indore	Delhi	Bangalore
Price (Rs/Qtl)	400-1000	900-1100	500-1800	200-1550	800-1400	500-1000	800-1200	1200-1800
Arrivals (Qtl)	1000	17000	8750	45000	15000	24000	21600	21600

(Source: AGRIWATCH)





# **Market Intelligence System**

# Daily Onion Report 31 May 2014

Onion Prices in major markets - Wholesale vs. Retail as on 30 May 2014

Centre	Min Price	Max Price	Modal Price	Retail Price
AHMEDABAD	500	1200	850	1400
AMRITSAR	1150	1250	1200	2000
BANGALORE	1300	1700	1450	2500
BHUBANESHWAR	1300	1500	1400	1800
CHANDIGARH	1000	1200	1100	2000
CHENNAI	1700	1900	1800	2400
DELHI	1050	1400	1225	2000
GUWAHATI	1750	1850	1800	2500
HYDERABAD	700	900	800	1300
JAIPUR	925	975	955	1550
JAMMU	1200	1400	1300	1800
KOLKATA	1000	1250	1125	1700
LUCKNOW	1200	1400	1300	2000
MUMBAI	900	1200	1000	2000
NASIK	1000	1500	1300	1700
PATNA	1200	1500	1350	2000
PUNE	1000	1200	1100	1800
RAIPUR	1000	1200	1150	1600
RANCHI	1260	1340	1275	1600
SHIMLA	1700	1800	1750	2000
SRINAGAR	1900	2200	2000	2500

(Source: State Civil Supplies Dept)

#### Disclaimer

The information contained in this document has been compiled by Agriwatch from sources believed to be reliable, such as NHB, Agmarknet, etc. and directly from traders in mandis. However, users of this data are requested to use the information with due caution and crosscheck with other sources. This document is not, and should not be construed as an offer to sell or buy any commodities. This document may not be reproduced, distributed or published without the express consent of SFAC



