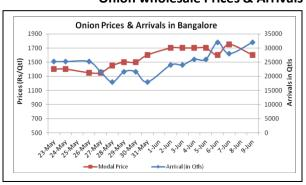
Market Intelligence System

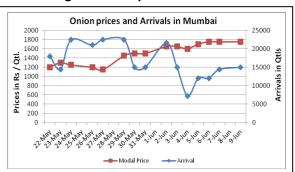
Daily Onion Report 10 June 2014

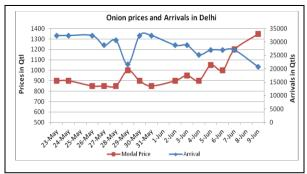
Onion Fundamentals:

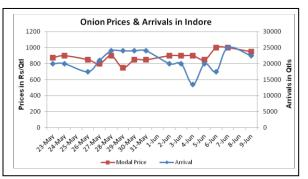
- In Karnataka, kharif sowing has started and so far approximately 3 % of total targeted area has been sown
- According to trade sources, approximately 60000 MT of fresh onion (Unhali) is expected to arrive by end
 of June month from Maharashtra.
- In Niphad Tehsil of Nasik, 70% of onion is grown in unhali season and 30% onion in Rabi season. According to sources, onion is stored higher than last year but crop is expected to spoil soon because of higher water content in it.
- In benchmark market of Lasalgaon, model prices reported Rs.1000/- per quintal which is approximately 1% lower than previous week. Arrivals are also similar to last week which suggests that market is stable and may remain firm ahead.

Onion wholesale Prices & Arrivals in Producing & Consumption Centers









(Source: AGRIWATCH)

Onion Prices & Arrivals in Major Mandis as on 9.6.2014

| Mandis | Nashik | Lasalgaon | Pimpalgaon | Niphad | Pune | Indore | Delhi | Bangalore |
|----------------|-----------|-----------|------------|----------|--------------|----------|---------------|-----------|
| Price (Rs/Qtl) | 1400-1700 | 400-1719 | 500-1751 | 300-1500 | 900- 1900 | 500-1400 | 1000- 1700 | 1400-1800 |
| Arrivals (Qtl) | 1500 | 14500 | 12400 | 44400 | 9334 | 22500 | 20700 | 32000 |

Onion Prices & Arrivals in Major Mandis as on 7.6.2014

| | 000 Cd 7 11 1 1 V Cd 10 | in iviajoi ivia | ajo:aa.o ao on 7.0.202 : | | | | | |
|----------------|-------------------------|-----------------|--------------------------|----------|--------|----------|----------|-----------|
| Mandis | Nashik | Lasalgaon | Pimpalgaon | Niphad | Pune | Indore | Delhi | Bangalore |
| Price (Rs/Qtl) | - | Closed | Closed | 300-1600 | Closed | 500-1500 | 800-1600 | 1500-2000 |
| Arrivals (Qtl) | - | Closed | Closed | 30000 | Closed | 25000 | 27000 | 28000 |

(Source: AGRIWATCH)





Onion Prices in major markets – Wholesale vs. Retail as on 9 June 2014

| Centre | Min. Price (Rs/Qtl) | Max. Price (Rs/Qtl) | Modal Price (Rs/QtI) | Retail Price (Rs/Qtl) |
|------------|------------------------|------------------------|-------------------------|--------------------------|
| AHMEDABAD | 600 | 1400 | 1000 | 1600 |
| AMRITSAR | 1050 | 1250 | 1150 | 2000 |
| BANGALORE | 1500 | 2200 | 1850 | 27001 |
| CHANDIGARH | 850 | 1050 | 950 | 1500 |
| CHENNAI | 2000 | 2400 | 2200 | 2800 |
| DELHI | 950 | 1500 | 1225 | 2000 |
| GANGATOK | 1500 | 2000 | 1800 | 2400 |
| GUWAHATI | 1300 | 1500 | 1400 | 2200 |
| JAIPUR | 950 | 1050 | 1005 | 1700 |
| JAMMU | 1500 | 1700 | 1600 | 2200 |
| LASALGAON | 400 | 1719 | 1201 | 1920 |
| LUCKNOW | 1250 | 1550 | 1400 | 2000 |
| NAGPUR | 850 | 1425 | 1138 | 2000 |
| NASIK | 1400 | 1800 | 1610 | 2000 |
| PATNA | 1200 | 1500 | 1350 | 2000 |
| PIMPALGAON | 500 | 1751 | 1150 | 1960 |
| PUNE | 1500 | 2000 | 1750 | 25000 |
| RANCHI | 1350 | 1700 | 1550 | 2000 |
| SRINAGAR | 1500 | 1850 | 1700 | 2200 |

(Source: State Civil Supplies Dept)

Disclaimer

The information contained in this document has been compiled by Agriwatch from sources believed to be reliable, such as NHB, Agmarknet, etc. and directly from traders in mandis. However, users of this data are requested to use the information with due caution and crosscheck with other sources. This document is not, and should not be construed as an offer to sell or buy any commodities. This document may not be reproduced, distributed or published without the express consent of SFAC



