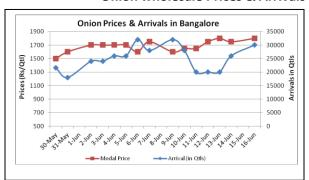
Market Intelligence System

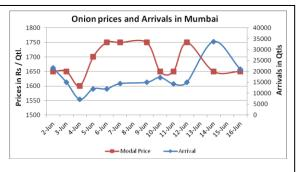
Daily Onion Report 16 June 2014

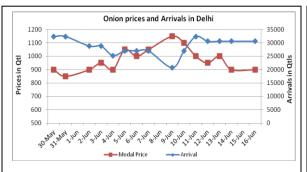
Onion Fundamentals:

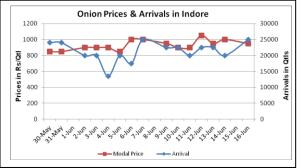
- In Karnataka, kharif sowing has started and so far approximately 3 % of total targeted area has been sown
- According to trade sources, approximately 60000 MT of fresh onion (Unhali) is expected to arrive by end
 of June month.
- In Bangalore, onion is arriving in market from Maharashtra region and local region (Bijapur) which are contributing approximately 50% each.
- In Niphad Tehsil of Nasik, 70% of onion is grown in unhali season and 30% onion in Rabi season. According to sources, onion is stored higher than last year but crop is expected to spoil soon because of higher water content in it.

Onion wholesale Prices & Arrivals in Producing & Consumption Centers









(Source: AGRIWATCH)

Onion Prices & Arrivals in Major Mandis as on 16.6.2014

Mandis	Nashik	Lasalgaon	Pimpalgaon	Niphad	Pune	Indore	Delhi	Bangalore
Price (Rs/Qtl)	Closed	Closed	Closed	Closed	1400-2000	500-1400	600-1200	1500-2100
Arrivals (Qtl)	Closed	Closed	Closed	Closed	8000	25000	30600	30000

Onion Prices & Arrivals in Major Mandis as on 14.6.2014

		·						
Mandis	Nashik	Lasalgaon	Pimpalgaon	Niphad	Pune	Indore	Delhi	Bangalore
Price (Rs/Qtl)	1000-1500	Closed	Closed	300-1400	Closed	500-1500	700-1100	1500-2000
Arrivals (Qtl)	2400	Closed	Closed	30000	Closed	20000	20000	26000

(Source: AGRIWATCH)





Market Intelligence System

Daily Onion Report 16 June 2014

Onion Prices in major markets - Wholesale vs. Retail as on 16 June 2014

Centre	Min. Price	Max. Price Modal Price		Retail Price	
	(Rs/QtI)	(Rs/QtI)	(Rs/QtI)	(Rs/QtI)	
AHMEDABAD	700	1600	1150	1800	
AMRITSAR	950	1150	1100	2000	
BANGALORE	1800	2500	2150	3000	
BHOPAL	1200	1600	1400	1800	
CHANDIGARH	850	1050	900	1800	
CHENNAI	2000	2400	2200	3000	
DELHI	1000	1875	1437	2000	
GUWAHATI	1650	1750	1700	2500	
HYDERABAD	800	1200	1000	1500	
JAIPUR	950	1050	1005	1700	
JAMMU	1700	1800	1750	2200	
KOLKATA	1375	1688	1532	2600	
LUCKNOW	1500	1800	1650	2200	
MUMBAI	1500	2100	1800	2000	
NASIK	1400	1800	1610	2000	
PATNA	1500	1800	1650	2400	
PUNE	1000	1500	1250	2000	
RANCHI	1200	1500	1480	1800	
SRINAGAR	1600	2000	1800	2500	

(Source: State Civil Supplies Dept)

Disclaimer

The information contained in this document has been compiled by Agriwatch from sources believed to be reliable, such as NHB, Agmarknet, etc. and directly from traders in mandis. However, users of this data are requested to use the information with due caution and crosscheck with other sources. This document is not, and should not be construed as an offer to sell or buy any commodities. This document may not be reproduced, distributed or published without the express consent of SFAC



