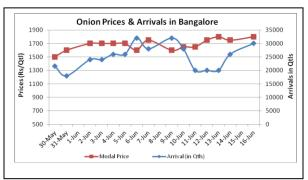
Market Intelligence System

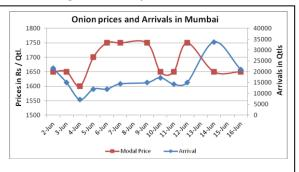
Daily Onion Report 18 June 2014

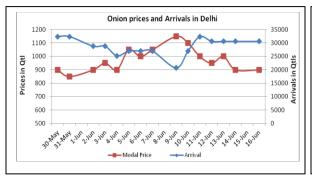
Onion Fundamentals:

- In Nashik, ongoing strike has come to an end and all the mandis are opened from today. So it is expected that prices may ease down by Rs 50-Rs 100/ quintal.
- According to trade sources this year only 3-4 months storage of rabi onion in Maharashtra is likely against the usual 5 months due to higher water content and lower shelf life.
- In Karnataka, kharif sowing has started and so far approximately 3% of total targeted area has been sown.
- In Bangalore, onion is arriving in market from Maharashtra region and local region (Bijapur) which are contributing approximately 50% each.

Onion wholesale Prices & Arrivals in Producing & Consumption Centers









Onion Prices & Arrivals in Major Mandis as on 17.6.2014

(Source: AGRIWATCH)

Mandis	Nashik	Lasalgaon	Pimpalgaon	Niphad	Pune	Indore	Delhi	Bangalore
Price (Rs/Qtl)	Closed	Closed	Closed	Closed	1700-2300	500-1400	800-1300	1600-2400
Arrivals (Qtl)	Closed	Closed	Closed	Closed	4000	25000	32400	26000

Onion Prices & Arrivals in Major Mandis as on 16.6.2014

	Official Fraces & Farmation in Major Manage as on 201012024							
Mandis	Nashik	Lasalgaon	Pimpalgaon	Niphad	Pune	Indore	Delhi	Bangalore
Price (Rs/Qtl)	Closed	Closed	Closed	Closed	1400-2000	500-1400	600-1200	1500-2100
Arrivals (Qtl)	Closed	Closed	Closed	Closed	8000	25000	30600	30000

(Source: AGRIWATCH)





Market Intelligence System

Daily Onion Report 18 June 2014

Onion Prices in major markets - Wholesale vs. Retail as on 17 June 2014

Centre	Min. Price (Rs/Qtl)	Max. Price (Rs/QtI)	Modal Price (Rs/Qtl)	Retail Price (Rs/Qtl)
AHMEDABAD	700	1700	1200	1900
AMRITSAR	1000	1300	1200	2000
BANGALORE	1800	2500	2150	3000
BHUBANESHWAR	1000	1100	1050	2000
CHENNAI	2200	2400	2300	3000
DELHI	1000	1875	1437	2000
GANGATOK	2000	2400	2200	2500
GUWAHATI	1650	1750	1700	2500
HYDERABAD	600	1000	800	1400
JAMMU	1600	1800	1700	2200
KOLKATA	1500	1875	1688	2700
MUMBAI	1300	2300	1800	2000
NAGPUR	875	1875	1375	2500
NASIK	1500	1700	1610	1900
PATNA	1500	1800	1650	2400
PUNE	1000	1400	1200	2000
RAIPUR	1200	1600	1400	2000
RANCHI	1400	1600	1500	2000
SHIMLA	1700	1900	1800	2000
SRINAGAR	1700	2100	2000	2500
TRIVANDRUM	1850	2300	2000	2700

(Source: State Civil Supplies Dept)

Disclaime

The information contained in this document has been compiled by Agriwatch from sources believed to be reliable, such as NHB, Agmarknet, etc. and directly from traders in mandis. However, users of this data are requested to use the information with due caution and crosscheck with other sources. This document is not, and should not be construed as an offer to sell or buy any commodities. This document may not be reproduced, distributed or published without the express consent of SFAC



