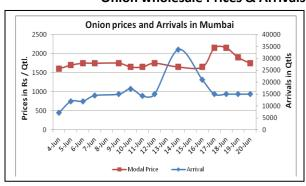
Market Intelligence System

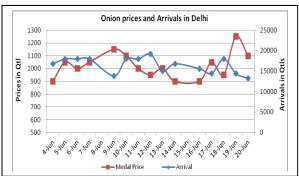
Daily Onion Report 21 June 2014

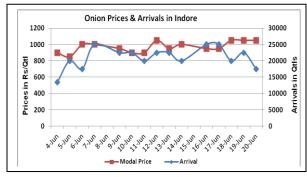
Onion Fundamentals:

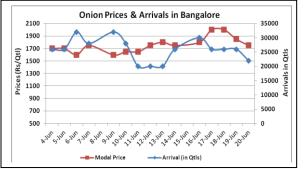
- Weak sentiment witnessed in Onion major domestic market on Friday.
- In Delhi, onion is arriving in market from Rajasthan, M.P and Maharashtra which contribute approximately 80%, 15% and 5% respectively.
- In Karnataka, kharif sowing is in progress. So far approximately 9.5% of area is sown from a total targeted area of 132165 hectares.
- In Bijapur, Dawangere and Chitradurga districts of Karnataka land preparation is in progress and transplantation is expected to start in couple of days.
- In Nashik, arrivals are low after the strike and expected that it may increase in next few days. Prices are hovering in the range of Rs 1500/ quintal which is higher by previous closed due to lower arrival.
- According to trade sources this year only 3-4 months storage of rabi onion in Maharashtra is likely against the usual 5 months due to higher water content and lower shelf life.

Onion wholesale Prices & Arrivals in Producing & Consumption Centers









(Source: AGRIWATCH)

Onion Prices & Arrivals in Major Mandis as on 20.6.2014

Mandis	Nashik	Lasalgaon	Pimpalgaon	Niphad	Pune	Indore	Delhi	Bangalore
Price (Rs/Qtl)	1000-1700	1200-1700	1300-1400	Closed	1500-2100	500-1600	1000-1200	1500-2000
Arrivals (Qtl)	3000	15000	10625	Closed	15000	17500	13200	22000

Onion Prices & Arrivals in Major Mandis as on 19.6.2014

Mandis	Nashik	Lasalgaon	Pimpalgaon	Niphad	Pune	Indore	Delhi	Bangalore
Price (Rs/Qtl)	900-1700	1200-1700	1400-1450	300-1700	1600-2100	500-1600	1000-1500	1500-2000
Arrivals (Qtl)	1800	9000	12500	32400	15000	22500	27000	26000

(Source: AGRIWATCH)





Onion Prices in major markets – Wholesale vs. Retail as on 20 June 2014

Centre	Min. Price	Max. Price	Modal Price	Retail Price
AHMEDABAD	1000	1800	1400	2000
AMRITSAR	1200	1400	1300	2000
BANGALORE	1500	2000	1750	2600
BHUBANESHWAR	1700	1800	1750	2000
CHANDIGARH	875	1125	1000	1800
CHENNAI	2200	2400	2300	3000
DELHI	1000	1875	1437	2200
GANGATOK	2000	2400	2200	2500
GUWAHATI	1800	2000	1900	2600
JAIPUR	900	1000	950	1550
JAMMU	1500	1700	1600	2200
KOLKATA	1875	2000	1938	2800
LASALGAON	400	1700	1325	1900
LUCKNOW	1600	1800	1700	2400
MUMBAI	1400	2300	1850	2000
NASIK	1400	1800	1610	2000
PATNA	1500	1800	1650	2400
PIMPALGAON	625	1805	1400	2000
PUNE	1200	2000	1600	2500
RANCHI	1400	1600	1480	2000
SHIMLA	2100	2300	2200	2500
SRINAGAR	1800	2200	2000	2500
TRIVANDRUM	2400	2600	2500	3200

(Source: State Civil Supplies Dept)

Disclaimer

The information contained in this document has been compiled by Agriwatch from sources believed to be reliable, such as NHB, Agmarknet, etc. and directly from traders in mandis. However, users of this data are requested to use the information with due caution and crosscheck with other sources. This document is not, and should not be construed as an offer to sell or buy any commodities. This document may not be reproduced, distributed or published without the express consent of SFAC



