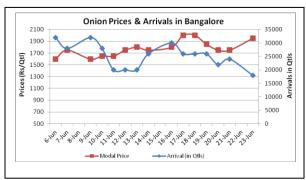
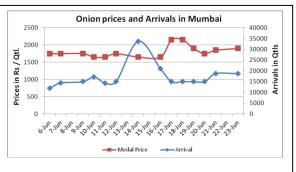
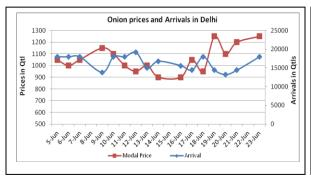
Onion Fundamentals:

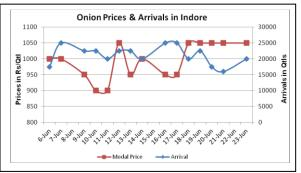
- In Delhi, wholesale modal prices are hovering around Rs 1300/ quintal whereas retail prices are in the range of Rs 2200/ quintal.
- In Karnataka, kharif sowing is in progress. So far approximately 9.5% of area is sown from a total targeted area of 132165 hectares.
- In Bijapur, Dawangere and Chitradurga districts of Karnataka land preparation is in progress and transplantation is expected to start in couple of days.
- In Nasik, arrivals are low after the strike and expected that it may increase in next few days. Prices are hovering in the range of Rs 1500/ quintal which is higher by previous closed due to lower arrival.
- According to trade sources this year only 3-4 months storage of Rabi onion in Maharashtra is likely
 against the usual 5 months due to higher water content and lower shelf life.

Onion wholesale Prices & Arrivals in Producing & Consumption Centers









(Source: AGRIWATCH)

Onion Prices & Arrivals in Major Mandis as on 23.6.2014

Mandis	Nashik	Lasalgaon	Pimpalgaon	Niphad	Pune	Indore	Delhi	Bangalore
Price (Rs/Qtl)	1000-1600	1100-1600	1450-1600	200-1600	1300-1900	500-1600	1000-1500	1500-2400
Arrivals (Qtl)	1600	17000	12500	24000	8000	20000	12000	18000

Onion Prices & Arrivals in Major Mandis as on 21.6.2014

• • • • • • • • • • • • • • • • • • • •	cos carantoan	in major ma						
Mandis	Nashik	Lasalgaon	Pimpalgaon	Niphad	Pune	Indore	Delhi	Bangalore
Price (Rs/Qtl)	900-1500	Closed	Closed	300-1700	Closed	500-1600	900-1500	1500-2000
Arrivals (Qtl)	3000	Closed	Closed	30000	Closed	16000	14400	24000

(Source: AGRIWATCH)





Onion Prices in major markets – Wholesale vs. Retail as on 23 June 2014

Centre	Min. Price	Max. Price	Modal Price	Retail Price
AMRITSAR	1150	1350	1250	2000
BANGALORE	1800	2200	2000	2800
CHANDIGARH	1200	1400	1300	2000
CHENNAI	2400	2600	2500	3200
DELHI	900	1500	1300	2200
GANGATOK	1500	2000	1800	2400
HYDERABAD	800	1400	1000	1700
JAMMU	1700	1800	1750	2400
KOLKATA	2250	2000	2125	3000
LASALGAON	400	1501	1290	1700
LUCKNOW	1600	1800	1700	2200
MUMBAI	1400	2100	1750	2000
NAGPUR	900	1825	1363	4000
NASIK	1600	1800	1710	2000
PATNA	1800	2000	1900	2500
PUNE	1800	2200	2000	2500
SHIMLA	2000	2400	2200	2500
SRINAGAR	1800	2150	2000	2500

(Source: State Civil Supplies Dept)

Disclaime

The information contained in this document has been compiled by Agriwatch from sources believed to be reliable, such as NHB, Agmarknet, etc. and directly from traders in mandis. However, users of this data are requested to use the information with due caution and crosscheck with other sources. This document is not, and should not be construed as an offer to sell or buy any commodities. This document may not be reproduced, distributed or published without the express consent of SFAC



