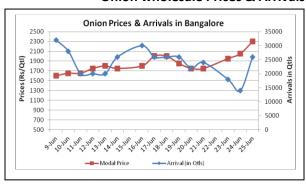
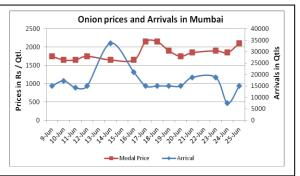
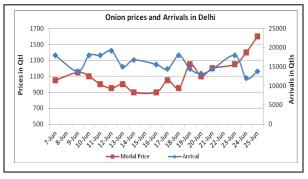
### **Onion Fundamentals:**

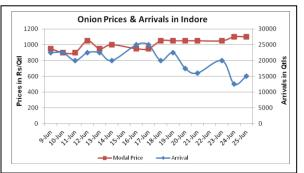
- In Delhi, wholesale modal prices are hovering around Rs 1400/ quintal whereas retail prices are in the range of Rs 2200/ quintal.
- In Karnataka, kharif sowing is in progress. So far approximately 9.5% of area is sown from a total targeted area of 132165 hectares.
- In Bijapur, Dawangere and Chitradurga districts of Karnataka land preparation is in progress and transplantation is expected to start in couple of days.
- According to trade sources this year only 3-4 months storage of Rabi onion in Maharashtra is likely against the usual 5 months due to higher water content and lower shelf life.

## Onion wholesale Prices & Arrivals in Producing & Consumption Centers









(Source: AGRIWATCH)

#### Onion Prices & Arrivals in Major Mandis as on 25.6.2014

Mandis	Nashik	Lasalgaon	Pimpalgaon	Niphad	Pune	Indore	Delhi	Bangalore
Price (Rs/Qtl)	1000-1600	1000-1900	1300-1500	400-1800	1700-2300	500-1700	1400-1800	1800-2800
Arrivals (Qtl)	4000	15000	17500	36000	10000	15000	13800	26000

# Onion Prices & Arrivals in Major Mandis as on 24.6.2014

	Official faces & Arrivals in Iviajor Ivianais as on 24.0.2014							
Mandis	Nashik	Lasalgaon	Pimpalgaon	Niphad	Pune	Indore	Delhi	Bangalore
Price (Rs/Q	tl) 1200-1600	1200-1600	1450-1550	400-1700	1500-2200	500-1700	1200-1600	1600-2500
Arrivals (Qt	: <b>I)</b> 2800	15000	17500	36000	8000	12500	12000	14000

(Source: AGRIWATCH)





Onion Prices in major markets – Wholesale vs. Retail as on 25 June 2014

Centre	Min. Price	Max. Price	Modal Price	Retail Price
AHMEDABAD	1000	1800	1400	2000
AMRITSAR	1400	1750	1600	2500
BANGALORE	2000	2800	2400	3500
BHOPAL	1800	2200	2000	2400
CHANDIGARH	1150	1300	1250	1800
CHENNAI	2400	2600	2500	3200
DELHI	900	1500	1300	2200
GANGATOK	1500	2000	1800	2400
GUWAHATI	1800	1900	1860	2600
JAMMU	1700	1800	1750	2400
LASALGAON	800	2000	1625	2200
LUCKNOW	1600	1800	1700	2400
MUMBAI	1600	2100	1850	3000
NAGPUR	900	1800	1350	4000
NASIK	1600	1800	1710	2000
PATNA	1500	2000	1750	2600
PIMPALGAON	800	2232	1600	2430
PUNE	2000	2300	2200	2800
RANCHI	1380	1660	1600	2000
SHIMLA	2200	2300	2250	2500
SRINAGAR	1700	1850	1800	2200

(Source: State Civil Supplies Dept)

#### Disclaime

The information contained in this document has been compiled by Agriwatch from sources believed to be reliable, such as NHB, Agmarknet, etc. and directly from traders in mandis. However, users of this data are requested to use the information with due caution and crosscheck with other sources. This document is not, and should not be construed as an offer to sell or buy any commodities. This document may not be reproduced, distributed or published without the express consent of SFAC



