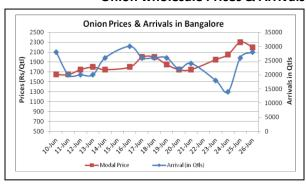
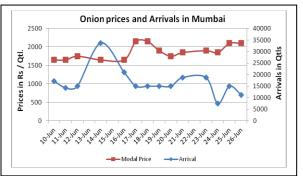
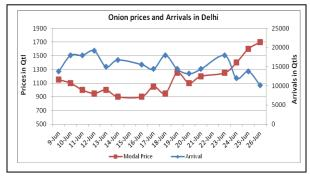
Onion Fundamentals:

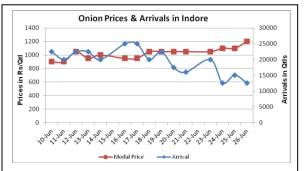
- In Delhi, wholesale modal prices are hovering around Rs 1400/ quintal whereas retail prices are in the range of Rs 2200/ quintal.
- In Karnataka, kharif sowing is in progress. So far approximately 9.82% of area is sown from a total targeted area of 132165 hectares.
- In Karnataka, Bijapur, Dharwad, Gadag, Bagalkot and Chitradurga districts are major groing regions which contribute approximately 50% of total area.
- According to trade sources this year only 3-4 months storage of Rabi onion in Maharashtra is likely against the usual 5 months due to higher water content and lower shelf life.

Onion wholesale Prices & Arrivals in Producing & Consumption Centers









(Source: AGRIWATCH)

Onion Prices & Arrivals in Major Mandis as on 26.6.2014

Mandis	Nashik	Lasalgaon	Pimpalgaon	Niphad	Pune	Indore	Delhi	Bangalore
Price (Rs/Qtl)	1200-1800	1200-2100	1400-1800	500-2000	1500-2000	500-1900	1400-2000	1800-2600
Arrivals (Qtl)	3000	11000	17500	36000	8000	12500	10200	28000

Onion Prices & Arrivals in Major Mandis as on 25.6.2014

Onionini	Official Frieds & Arrivals in Major Marials as on 25:0:2014							
Mandis	Nashik	Lasalgaon	Pimpalgaon	Niphad	Pune	Indore	Delhi	Bangalore
Price (Rs/Qtl)	1000-1600	1000-1900	1300-1500	400-1800	1700-2300	500-1700	1400-1800	1800-2800
Arrivals (Qtl)	4000	15000	17500	36000	10000	15000	13800	26000

(Source: AGRIWATCH)





Market Intelligence System

Daily Onion Report 27 June 2014

Onion Prices in major markets – Wholesale vs. Retail as on 26 June 2014

Centre	Min. Price	Max. Price	Modal Price	Retail Price
AHMEDABAD	600	1800	1200	2000
AMRITSAR	1200	1600	1500	2000
BANGALORE	2200	2600	2400	3200
CHANDIGARH	1300	1500	1400	2000
CHENNAI	2400	2600	2500	3200
DELHI	1375	2000	1687	2500
GANGATOK	1600	2200	2000	2600
GUWAHATI	1850	1950	1900	2600
HYDERABAD	800	1600	1200	2000
JAMMU	1800	2000	1900	2400
LASALGAON	900	2020	1701	2300
LUCKNOW	1500	1800	1650	2200
MUMBAI	1600	2300	1950	2500
NAGPUR	950	1900	1425	4000
NASIK	1400	1600	1510	1800
PATNA	1500	2000	1750	2500
PIMPALGAON	850	2256	1700	2460
PUNE	2000	2400	2200	3000
RANCHI	1300	1600	1575	2000
SHIMLA	2100	2300	2200	2500
SRINAGAR	1700	2000	1800	2500
TRIVANDRUM	2400	2600	2500	3200

(Source: State Civil Supplies Dept)

Disclaime

The information contained in this document has been compiled by Agriwatch from sources believed to be reliable, such as NHB, Agmarknet, etc. and directly from traders in mandis. However, users of this data are requested to use the information with due caution and crosscheck with other sources. This document is not, and should not be construed as an offer to sell or buy any commodities. This document may not be reproduced, distributed or published without the express consent of SFAC



