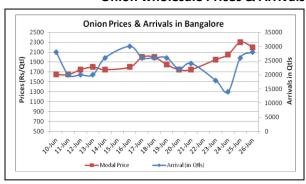
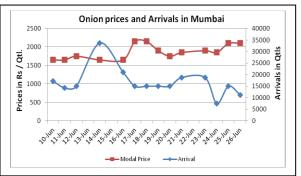
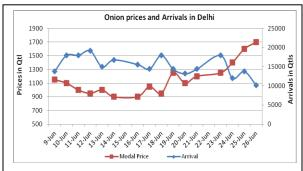
Onion Fundamentals:

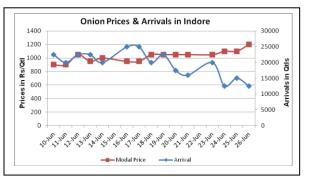
- In Delhi, wholesale modal prices are hovering around Rs 1400/ quintal whereas retail prices are in the range of Rs 2200/ quintal.
- In Karnataka, kharif sowing is in progress. So far approximately 9.82% of area is sown from a total targeted area of 132165 hectares.
- In Karnataka, Bijapur, Dharwad, Gadag, Bagalkot and Chitradurga districts are major growing regions which contribute approximately 50% of total area.
- According to trade sources this year only 3-4 months storage of Rabi onion in Maharashtra is likely against the usual 5 months due to higher water content and lower shelf life.

Onion wholesale Prices & Arrivals in Producing & Consumption Centers









(Source: AGRIWATCH)

Onion Prices & Arrivals in Major Mandis as on 27.6.2014

Mandis	Nashik	Lasalgaon	Pimpalgaon	Niphad	Pune	Indore	Delhi	Bangalore
Price (Rs/Qtl)	1400-1800	1500-2000	Closed	Closed	1700-2500	500-2000	1200-1900	1800-2600
Arrivals (Qtl)	1500	10000	Closed	Closed	10000	7500	9600	26000

Onion Prices & Arrivals in Major Mandis as on 26.6.2014

Official Frieds & Arrivals in Major Manais as on 20.0.2014								
Mandis	Nashik	Lasalgaon	Pimpalgaon	Niphad	Pune	Indore	Delhi	Bangalore
Price (Rs/Qtl)	1200-1800	1200-2100	1400-1800	500-2000	1500-2000	500-1900	1400-2000	1800-2600
Arrivals (Qtl)	3000	11000	17500	36000	8000	12500	10200	28000

(Source: AGRIWATCH)





Market Intelligence System

Daily Onion Report 28 June 2014

Onion Prices in major markets - Wholesale vs. Retail as on 27 June 2014

	markets wholesar			
Centre	Min. Price	Max. Price	Modal Price	Retail Price
AHMEDABAD	700	1900	1300	2100
AMRITSAR	1100	1400	1300	2000
BANGALORE	2200	2600	2400	3500
CHANDIGARH	1250	1500	1375	2500
CHENNAI	2300	2500	2400	3200
DELHI	1375	2000	1687	2500
GANGATOK	1600	2200	2000	2600
JAIPUR	1250	1450	1360	2400
JAMMU	1800	2000	1900	2400
KOLKATA	2000	2500	2250	2700
LUCKNOW	1550	1750	1650	2200
MUMBAI	1600	2400	2000	3000
NASIK	1600	1800	1710	2000
PATNA	1700	2200	1950	2600
PUNE	2200	2500	2400	3000
RANCHI	1500	2000	1880	2500
SHIMLA	2000	2200	2100	2500
SRINAGAR	1650	2100	1900	2500
TRIVANDRUM	2400	2700	2550	3200

(Source: State Civil Supplies Dept)

Disclaime

The information contained in this document has been compiled by Agriwatch from sources believed to be reliable, such as NHB, Agmarknet, etc. and directly from traders in mandis. However, users of this data are requested to use the information with due caution and crosscheck with other sources. This document is not, and should not be construed as an offer to sell or buy any commodities. This document may not be reproduced, distributed or published without the express consent of SFAC



