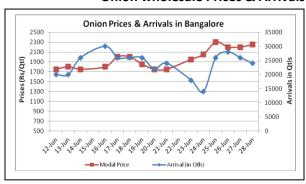
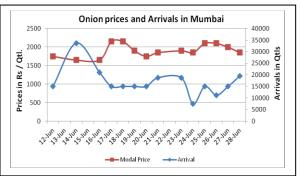
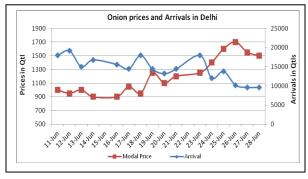
#### **Onion Fundamentals:**

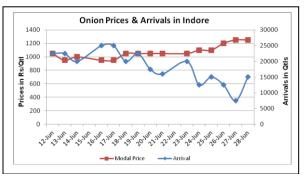
- In Delhi, wholesale modal prices are hovering around Rs 1500/ quintal whereas retail prices are in the range of Rs 2200/ quintal.
- In Karnataka, kharif sowing is in progress. So far approximately 9.82% of area is sown from a total targeted area of 132165 hectares.
- In Karnataka, Bijapur, Dharwad, Gadag, Bagalkot and Chitradurga districts are major growing regions which contribute approximately 50% of total area.
- According to trade sources this year only 3-4 months storage of Rabi onion in Maharashtra is likely against the usual 5 months due to higher water content and lower shelf life.

### Onion wholesale Prices & Arrivals in Producing & Consumption Centers









(Source: AGRIWATCH)

#### Onion Prices & Arrivals in Major Mandis as on 28.6.2014

Mandis	Nashik	Lasalgaon	Pimpalgaon	Niphad	Pune	Indore	Delhi	Bangalore
Price (Rs/Qtl)	1400-2200	Closed	Closed	700-2200	Closed	500-2000	900-2100	1800-2700
Arrivals (Qtl)	1000	Closed	Closed	29760	Closed	15000	9600	24000

#### Onion Prices & Arrivals in Major Mandis as on 27.6.2014

	Hon Thees & Arriva's in Wajor Wana's as on 27.0.2014							
Mandis	Nashik	Lasalgaon	Pimpalgaon	Niphad	Pune	Indore	Delhi	Bangalore
Price (Rs/Qtl)	1400-1800	1500-2000	Closed	Closed	1700-2500	500-2000	1200-1900	1800-2600
Arrivals (Qtl)	1500	10000	Closed	Closed	10000	7500	9600	26000

(Source: AGRIWATCH)





# **Market Intelligence System**

## Daily Onion Report 30 June 2014

Onion Prices in major markets – Wholesale vs. Retail as on 28 June 2014

Centre	Min. Price	Max. Price	Modal. Price	Retail. Price
BHOPAL	1700	1900	1800	2200
BHUBANESHWAR	2200	2400	2300	2700
CHANDIGARH	1200	1400	1300	2000
CHENNAI	2400	2600	2500	3200
GANGATOK	1600	2200	2000	2600
GUWAHATI	1800	2200	2000	2700
JAMMU	2000	2200	2100	2600
LUCKNOW	1600	1800	1700	2400
MUMBAI	1600	2100	1850	3000
NAGPUR	900	1900	1400	4000
NASIK	1800	2000	1910	2200
PATNA	1800	2200	2000	2800
RANCHI	1800	2100	1950	2500
SHIMLA	2100	2300	2200	2500
SRINAGAR	1600	2000	1800	2500
TRIVANDRUM	2400	2700	2600	3200

(Source: State Civil Supplies Dept, NHB)

#### Disclaimer

The information contained in this document has been compiled by Agriwatch from sources believed to be reliable, such as NHB, Agmarknet, etc. and directly from traders in mandis. However, users of this data are requested to use the information with due caution and crosscheck with other sources. This document is not, and should not be construed as an offer to sell or buy any commodities. This document may not be reproduced, distributed or published without the express consent of SFAC



