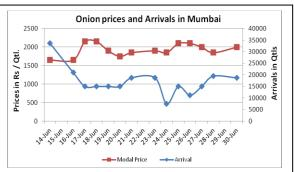
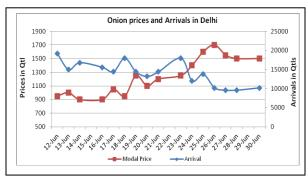
Onion Fundamentals:

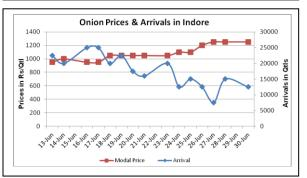
- In Delhi, wholesale modal prices are hovering around Rs 1500/ quintal whereas retail prices are in the range of Rs 2200/ quintal.
- In Karnataka, kharif sowing is in progress. So far approximately 9.82% of area is sown from a total targeted area of 132165 hectares.
- In Karnataka, Bijapur, Dharwad, Gadag, Bagalkot and Chitradurga districts are major growing regions which contribute approximately 50% of total area.
- According to trade sources this year only 3-4 months storage of Rabi onion in Maharashtra is likely
 against the usual 5 months due to higher water content and lower shelf life.

Onion wholesale Prices & Arrivals in Producing & Consumption Centers









(Source: AGRIWATCH)

Onion Prices & Arrivals in Major Mandis as on 30.6.2014

Mandis	Nashik	Lasalgaon	Pimpalgaon	Niphad	Pune	Indore	Delhi	Bangalore
Price (Rs/Qtl)	1500-2000	2100-2200	2000-2100	900-2200	1800-2400	500-2000	800-2200	1800-2600
Arrivals (Qtl)	600	9000	20000	48000	10000	12500	10200	28000

Onion Prices & Arrivals in Major Mandis as on 28.6.2014

	ccs & Allivai	in iviajoi ivi	111015 05 O11 20.	0.2017				
Mandis	Nashik	Lasalgaon	Pimpalgaon	Niphad	Pune	Indore	Delhi	Bangalore
Price (Rs/Qtl)	1400-2200	Closed	Closed	700-2200	Closed	500-2000	900-2100	1800-2700
Arrivals (Qtl)	1000	Closed	Closed	29760	Closed	15000	9600	24000

(Source: AGRIWATCH)





Market Intelligence System

Daily Onion Report 1 July 2014

Onion Prices in major markets - Wholesale vs. Retail as on 30 June 2014

Centre	Min.Price	Max.Price	Modal. Price	Retail. Price
AHMEDABAD	700	1900	1300	2100
AMRITSAR	1300	1700	1600	2500
BANGALORE	2400	2800	2600	3500
CHENNAI	2600	3000	2800	3400
DELHI	1500	2425	1962	2800
GANGATOK	2000	2400	2200	2500
GUWAHATI	2000	2200	2100	2700
JAIPUR	1100	1200	1155	2000
JAMMU	2000	2200	2100	2800
LASALGAON	900	2230	1850	2450
LUCKNOW	1700	2000	1850	2600
MUMBAI	1700	2700	2200	3000
NAGPUR	900	1800	1350	4000
NASIK	1500	2000	1760	2200
PATNA	2000	2300	2150	3000
PUNE	2200	2600	2400	3000
RAIPUR	1500	1800	1735	2300
RANCHI	1780	2100	1975	2500
SHIMLA	2000	2200	2100	2500
SRINAGAR	1750	2300	2200	2800

(Source: State Civil Supplies Dept, NHB)

Disclaimer

The information contained in this document has been compiled by Agriwatch from sources believed to be reliable, such as NHB, Agmarknet, etc. and directly from traders in mandis. However, users of this data are requested to use the information with due caution and crosscheck with other sources. This document is not, and should not be construed as an offer to sell or buy any commodities. This document may not be reproduced, distributed or published without the express consent of SFAC



