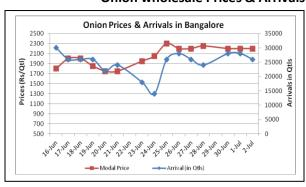
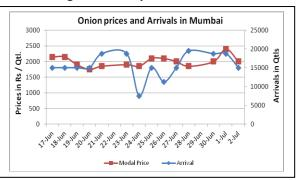
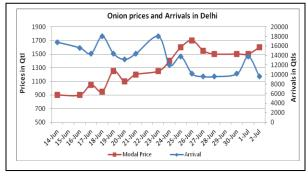
Onion Fundamentals:

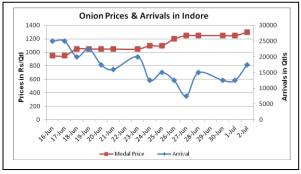
- Government has increased the MEP of \$500/ ton from \$300/ton to curb down the rising prices.
- Kharif sowing has started which is already delayed by 10-15 days. So far it is expected that if situation remains same we are expecting a total production of 45-50 lakh ton compared to previous year production of approximately 60 lakh ton.
- In Karnataka, major kharif growing districts are Gadag, Dharwad, Bijapur, Bagalkot and Chitradurga which contributes approximately 70% of total production.
- In Delhi, as per consumer affairs data wholesale modal prices are hovering around Rs 1950/ quintal whereas retail prices are in the range of Rs 2900/ quintal.

Onion wholesale Prices & Arrivals in Producing & Consumption Centers









(Source: AGRIWATCH)

Note :The above graph is made on data collected by Agriwatch through private sources because Agmarknet data are not consistent and lots of gaps in reporting.

Onion Prices & Arrivals in Major Mandis as on 2.7.2014

Mandis	Nashik	Lasalgaon	Pimpalgaon	Niphad	Pune	Indore	Delhi	Bangalore
Price (Rs/Qtl)	1500-2200	1700-2150	2000-2200	700-2500	1500-2700	500-2100	1000-2200	1800-2600
Arrivals (Qtl)	2400	17000	17500	30000	8000	17500	9600	26000

Onion Prices & Arrivals in Major Mandis as on 1.7.2014

Mandis	Nashik	Lasalgaon	Pimpalgaon	Niphad	Pune	Indore	Delhi	Bangalore
Price (Rs/Qtl)	1600-2200	1500-2000	2000-2100	600-2200	1500-2600	500-2000	1000-2000	1800-2600
Arrivals (Qtl)	900	15000	17500	30000	18000	12500	13800	28000





Market Intelligence System

Daily Onion Report 3 July 2014

(Source: AGRIWATCH)

Onion Prices in major markets - Wholesale vs. Retail as on 2 July 2014

Market	Min. Price#	Max. Price#	Modal Price#	Retail Price*
Delhi (Azadpur)	1500	2500	1950	2900
Mumbai	1600	2600	2100	3000
Kolkata (Posta Bazar)	2375	2500	2375	3400
Chennai	NR	NR	NR	2800
Surat	NR	NR	NR	NR
Ahmedabad(Chimanbhai Patal Market				
Vasana)	NR	NR	NR	2700
Bangalore	1200	1500	1350	2900
Bhubaneswar (Aginid Mandi)	NR	NR	NR	2800
Lucknow	1500	1900	1700	3000
Jaipur	1300	1900	1600	1800
Hyderabad	1200	1400	1800	2400

(Source: #Agmarknet, *Consumer Affairs)

Disclaime

The information contained in this document has been compiled by Agriwatch from sources believed to be reliable, such as NHB, Agmarknet, etc. and directly from traders in mandis. However, users of this data are requested to use the information with due caution and crosscheck with other sources. This document is not, and should not be construed as an offer to sell or buy any commodities. This document may not be reproduced, distributed or published without the express consent of SFAC



