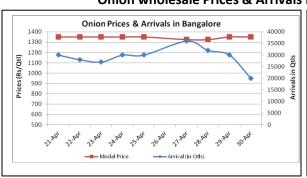
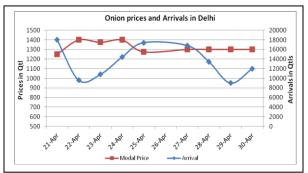
Onion Fundamentals:

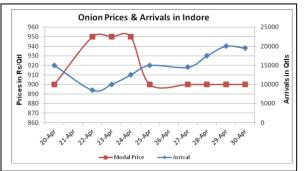
- In Lasalgaon, modal prices are trading in the range of Rs 950/ quintal from last few weeks and arrivals are higher due to peak harvesting Rabi season.
- In M.P, local produced onion is arriving in market and traders are expecting onion crop 5-10% lower compared to previous year.
- In M.P, acreage was down mainly due to less availability of water and crop shifting to potato and coriander seed as price of these commodities were ruling higher during sowing time.
- In Maharashtra, average yield of this Rabi season is estimated to be 17.47 ton/ha against after considering the crop damage. Prior to rains & hailstorms, farmers average yield expectation was 21.5 ton/ha which is a good yield.

Onion wholesale Prices & Arrivals in Producing & Consumption Centers









(Source: AGRIWATCH)

Note: The above graph is made on data collected by Agriwatch through private sources because Agmarknet data are not consistent and lots of gaps in reporting.

Onion Prices & Arrivals in Major Mandis as on 30.Apr.2015

Mandis	Nashik	Lasalgaon	Pimpalgaon	Niphad	Pune	Indore	Delhi	Bangalore
Price (Rs/Qtl)	400-1200	900-1200	900-1600	300-1355	800-1500	500-1300	1000-1600	1200-1500
Arrivals (Qtl)	1000	15000	22500	24000	12500	19500	12000	20000

Onion Prices & Arrivals in Major Mandis as on 29.Apr.2015

Mandis	Nashik	Lasalgaon	Pimpalgaon	Niphad	Pune	Indore	Delhi	Bangalore
Price (Rs/Qtl)	400-1100	900-1200	1100-1600	400-1300	800-1400	500-1300	1000-1600	1200-1500
Arrivals (Qtl)	1100	18000	17500	15600	8000	20000	9000	30000

(Source: AGRIWATCH)





(Source: Consumer Affairs)

Onion Prices in major markets – Wholesale vs. Retail as on 30 April 2015

ONION-Wholesale and Retail Prices						
Centre	Wholesale Prices (Rs./Qtl)	Retail Prices (Rs./Qtl)				
Centre	30-Apr-15	30-Apr-15				
DELHI	1338	2700				
LUCKNOW	1600	2000				
AHMEDABAD	1430	1700				
BHOPAL	900	1000				
MUMBAI	1400	2200				
JAIPUR	700	1800				
BHUBANESHWAR	1600	2000				
KOLKATA	1750	2400				
HYDERABAD	2000	2200				
BENGALURU	NR	NR				
TRIVANDRUM*	2900	3100				
CHENNAI#	1500	2100				

^{*}Small variety, # larger variety

Disclaimer

The information contained in this document has been compiled by Agriwatch from sources believed to be reliable, such as NHB, Agmarknet, etc. and directly from traders in mandis. However, users of this data are requested to use the information with due caution and crosscheck with other sources. This document is not, and should not be construed as an offer to sell or buy any commodities. This document may not be reproduced, distributed or published without the express consent of SFAC



