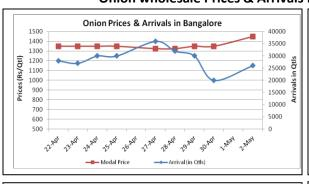
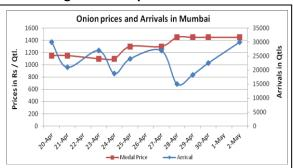
Onion Fundamentals:

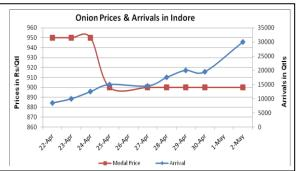
- Steady to firm sentiment witnessed in Onion major domestic market on Saturday. Arrivals reported firm today.
- In Lasalgaon, modal prices are trading in the range of Rs 985/ quintal from last few weeks and arrivals are higher due to peak harvesting Rabi season.
- In M.P, local produced onion is arriving in market and traders are expecting onion crop 5-10% lower compared to previous year.
- In M.P, acreage was down mainly due to less availability of water and crop shifting to potato and coriander seed as price of these commodities were ruling higher during sowing time.
- In Maharashtra, average yield of this Rabi season is estimated to be 17.47 ton/ha against after considering the crop damage. Prior to rains & hailstorms, farmers average yield expectation was 21.5 ton/ha which is a good yield.

Onion wholesale Prices & Arrivals in Producing & Consumption Centers









(Source: AGRIWATCH)

Note: The above graph is made on data collected by Agriwatch through private sources because Agmarknet data are not consistent and lots of gaps in reporting.

Onion Prices & Arrivals in Major Mandis as on 2.May.2015

		T	1			I -		_
Mandis	Nashik	Lasalgaon	Pimpalgaon	Niphad	Pune	Indore	Delhi	Bangalore
Price (Rs/Qtl)	400-1600	Closed	Closed	300-1400	Closed	500-1300	1200-1550	1300-1600
Arrivals (Qtl)	1000	Closed	Closed	18000	Closed	30000	12000	26000

Onion Prices & Arrivals in Major Mandis as on 1.May.2015

Mandis	Nashik	Lasalgaon	Pimpalgaon	Niphad	Pune	Indore	Delhi	Bangalore
Price (Rs/Qtl)	Closed	Closed	Closed	Closed	Closed	Closed	300-500	Closed
Arrivals (Qtl)	Closed	Closed	Closed	Closed	Closed	Closed	25000	Closed

(Source: AGRIWATCH)





(Source: Consumer Affairs)

Onion Prices in major markets – Wholesale vs. Retail as on 1 May 2015

ONION-Wholesale and Retail Prices					
Contro	Wholesale Prices (Rs./Qtl)	Retail Prices (Rs./Qtl) 1-May-15			
Centre	1-May-15				
DELHI	1300	2900			
LUCKNOW	1600	2000			
AHMEDABAD	1430	1700			
BHOPAL	900	1000			
MUMBAI	NR	NR			
JAIPUR	600	1600			
BHUBANESHWAR	1600	2000			
KOLKATA	NR	NR			
HYDERABAD	2000	2200			
BENGALURU	NR	NR			
TRIVANDRUM*	2900	3100			
CHENNAI#	NR	NR			

^{*}Small variety, # larger variety

Disclaimer

The information contained in this document has been compiled by Agriwatch from sources believed to be reliable, such as NHB, Agmarknet, etc. and directly from traders in mandis. However, users of this data are requested to use the information with due caution and crosscheck with other sources. This document is not, and should not be construed as an offer to sell or buy any commodities. This document may not be reproduced, distributed or published without the express consent of SFAC



