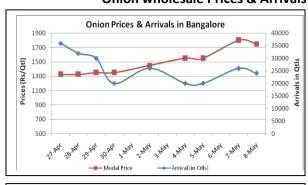
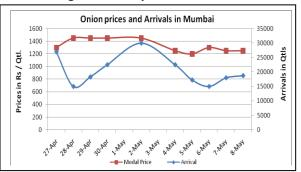
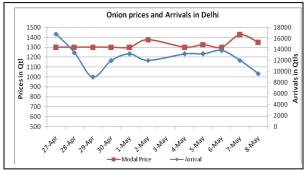
#### **Onion Fundamentals:**

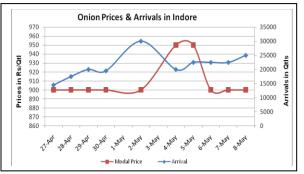
- Weak sentiment witnessed in major domestic market on Friday.
- Rainfall in major growing state in Maharashtra hampers the supply to the market. Sources revealed that, onion quality also affected due to heavy rainfall.
- Supply reported down in onion domestic market. Due to rainfall in Maharashtra lower quality arrivals reported.
- In Maharashtra, average yield of this Rabi season is estimated to be 17.47 ton/ha against after considering the crop damage. Prior to rains & hailstorms, farmers average yield expectation was 21.5 ton/ha which is a good yield.
- In M.P, Onion area reported down due to less availability of water and crop shifting to potato and coriander seed as price of these commodities were ruling higher during sowing time.

## **Onion wholesale Prices & Arrivals in Producing & Consumption Centers**









(Source: AGRIWATCH)

Note: The above graph is made on data collected by Agriwatch through private sources because Agmarknet data are not consistent and lots of gaps in reporting.

# Onion Prices & Arrivals in Major Mandis as on 8.May.2015

Mandis	Nashik	Lasalgaon	Pimpalgaon	Niphad	Pune	Indore	Delhi	Bangalore
Price (Rs/Qtl)	500-1400	1100-1700	500-1750	Closed	1000-1800	500-1300	1000-1700	1500-2000
Arrivals (Qtl)	1500	10500	13750	Closed	15000	25000	9600	24000

### Onion Prices & Arrivals in Major Mandis as on 7.May.2015

Official	iices & Aiiiva	s in Major Mandis as on 7. May. 2013						
Mandis	Nashik	Lasalgaon	Pimpalgaon	Niphad	Pune	Indore	Delhi	Bangalore
Price (Rs/Qtl)	700-1400	1000-1500	500-1751	500-1400	1200-1800	500-1300	1200-1650	1500-2100
Arrivals (Qtl)	1000	14500	15000	24000	10000	22500	12000	26000

(Source: AGRIWATCH)





(Source: Consumer Affairs)

## Onion Prices in major markets – Wholesale vs. Retail as on 8 May 2015

ONION-Wholesale and Retail Prices					
Combina	Wholesale Prices (Rs./Qtl)	Retail Prices (Rs./Qtl) 8-May-15			
Centre	8-May-15				
DELHI	1313	2900			
LUCKNOW	NR	NR			
AHMEDABAD	1430	1700			
BHOPAL	900	1000			
MUMBAI	1550	2300			
JAIPUR	600	1600			
BHUBANESHWAR	1600	2000			
KOLKATA	1650	2400			
HYDERABAD	2000	2200			
BENGALURU	1800	2200			
TRIVANDRUM*	2900	3100			
CHENNAI#	1800	2400			

<sup>\*</sup>Small variety, # larger variety

#### Disclaimer

The information contained in this document has been compiled by Agriwatch from sources believed to be reliable, such as NHB, Agmarknet, etc. and directly from traders in mandis. However, users of this data are requested to use the information with due caution and crosscheck with other sources. This document is not, and should not be construed as an offer to sell or buy any commodities. This document may not be reproduced, distributed or published without the express consent of SFAC



