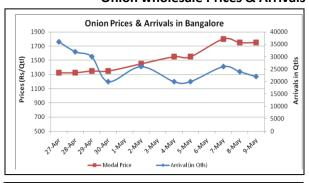
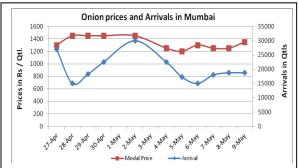
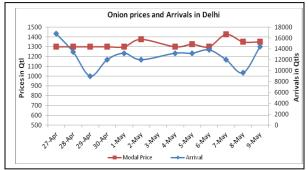
Onion Fundamentals:

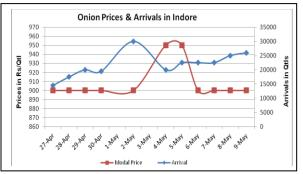
- Firm sentiment witnessed in major domestic market on Saturday.
- Lower supply in onion domestic market supported the prices to move on. Due to rainfall in Maharashtra lower quality arrivals reported.
- Rainfall in major growing state in Maharashtra hampers the supply to the market. Sources revealed that, onion quality also affected due to heavy rainfall.
- In Maharashtra, average yield of this Rabi season is estimated to be 17.47 ton/ha against after considering the crop damage. Prior to rains & hailstorms, farmers average yield expectation was 21.5 ton/ha which is a good yield.
- In M.P, Onion area reported down due to less availability of water and crop shifting to potato and coriander seed as price of these commodities were ruling higher during sowing time.

Onion wholesale Prices & Arrivals in Producing & Consumption Centers









(Source: AGRIWATCH)

Note: The above graph is made on data collected by Agriwatch through private sources because Agmarknet data are not consistent and lots of gaps in reporting.

Onion Prices & Arrivals in Major Mandis as on 9.May.2015

	Mandis	Nashik	Lasalgaon	Pimpalgaon	Niphad	Pune	Indore	Delhi	Bangalore
Р	Price (Rs/Qtl)	600-1400	Closed	Closed	500-1400	Closed	500-1300	1000-1700	1500-2000
-	Arrivals (Qtl)	1200	Closed	Closed	30000	Closed	26000	14400	22000

Onion Prices & Arrivals in Major Mandis as on 8.May.2015

Onion F	iices & Aiiiva	is iii iviajoi ivia	iliuis as oli o.ivi	ay.2013				
Mandis	Nashik	Lasalgaon	Pimpalgaon	Niphad	Pune	Indore	Delhi	Bangalore
Price (Rs/Qtl)	500-1400	1100-1700	500-1750	Closed	1000-1800	500-1300	1000-1700	1500-2000
Arrivals (Qtl)	1500	10500	13750	Closed	15000	25000	9600	24000

(Source: AGRIWATCH)





(Source: Consumer Affairs)

Onion Prices in major markets – Wholesale vs. Retail as on 8 May 2015

ONION-Wholesale and Retail Prices						
Combina	Wholesale Prices (Rs./Qtl)	Retail Prices (Rs./Qtl) 8-May-15				
Centre	8-May-15					
DELHI	1313	2900				
LUCKNOW	NR	NR				
AHMEDABAD	1430	1700				
BHOPAL	900	1000				
MUMBAI	1550	2300				
JAIPUR	600	1600				
BHUBANESHWAR	1600	2000				
KOLKATA	1650	2400				
HYDERABAD	2000	2200				
BENGALURU	1800	2200				
TRIVANDRUM*	2900	3100				
CHENNAI#	1800	2400				

^{*}Small variety, # larger variety

Disclaimer

The information contained in this document has been compiled by Agriwatch from sources believed to be reliable, such as NHB, Agmarknet, etc. and directly from traders in mandis. However, users of this data are requested to use the information with due caution and crosscheck with other sources. This document is not, and should not be construed as an offer to sell or buy any commodities. This document may not be reproduced, distributed or published without the express consent of SFAC



