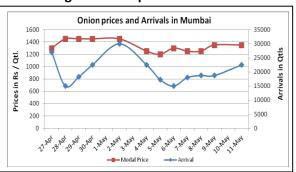
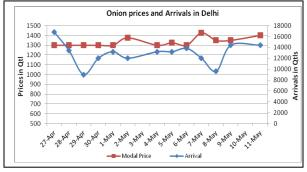
Onion Fundamentals:

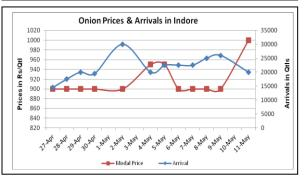
- Mixed sentiment witnessed in major domestic market on Monday.
- Supply reported down in onion domestic market. Due to rainfall in Maharashtra lower quality arrivals reported.
- Rainfall in major growing state in Maharashtra hampers the supply to the market. Sources revealed that, onion quality also affected due to heavy rainfall.
- In Maharashtra, average yield of this Rabi season is estimated to be 17.47 ton/ha against after considering the crop damage. Prior to rains & hailstorms, farmers average yield expectation was 21.5 ton/ha which is a good yield.
- In M.P, Onion area reported down due to less availability of water and crop shifting to potato and coriander seed as price of these commodities were ruling higher during sowing time.

Onion wholesale Prices & Arrivals in Producing & Consumption Centers









(Source: AGRIWATCH)

Note: The above graph is made on data collected by Agriwatch through private sources because Agmarknet data are not consistent and lots of gaps in reporting.

Onion Prices & Arrivals in Major Mandis as on 11.May.2015

Mandis	Nashik	Lasalgaon	Pimpalgaon	Niphad	Pune	Indore	Delhi	Bangalore
Price (Rs/Qtl)	1000-1400	1000-1500	1000-1500	500-1400	1000-1800	500-1500	1200-1600	1400-1800
Arrivals (Qtl)	1000	15000	32500	24000	15000	20000	14400	36000

Onion Prices & Arrivals in Major Mandis as on 9.May.2015

Mandis	Nashik	Lasalgaon	Pimpalgaon	Niphad	Pune	Indore	Delhi	Bangalore
Price (Rs/Qtl)	600-1400	Closed	Closed	500-1400	Closed	500-1300	1000-1700	1500-2000
Arrivals (Qtl)	1200	Closed	Closed	30000	Closed	26000	14400	22000

(Source: AGRIWATCH)





(Source: Consumer Affairs)

Onion Prices in major markets - Wholesale vs. Retail as on 11 May 2015

ONION-Wholesale and Retail Prices					
Contro	Wholesale Prices (Rs./Qtl)	Retail Prices (Rs./Qtl) 11-May-15			
Centre	11-May-15				
DELHI	1250	2900			
LUCKNOW	1600	2000			
AHMEDABAD	1430	1700			
BHOPAL	900	1000			
MUMBAI	1550	2300			
JAIPUR	600	1600			
BHUBANESHWAR	1600	2000			
KOLKATA	1650	2400			
HYDERABAD	2000	2200			
BENGALURU	1800	2200			
TRIVANDRUM*	2900	3100			
CHENNAI#	1700	2300			

^{*}Small variety, # larger variety

Disclaimer

The information contained in this document has been compiled by Agriwatch from sources believed to be reliable, such as NHB, Agmarknet, etc. and directly from traders in mandis. However, users of this data are requested to use the information with due caution and crosscheck with other sources. This document is not, and should not be construed as an offer to sell or buy any commodities. This document may not be reproduced, distributed or published without the express consent of SFAC



