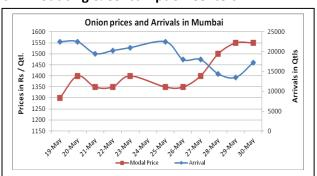
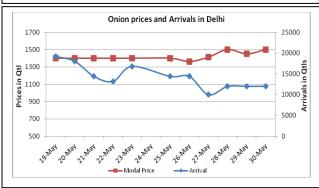
Onion Fundamentals:

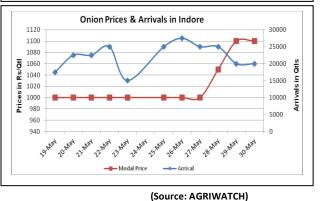
- Current year as per Agriwatch estimate Rabi onion production was between 95-100 lakh tons which was similar to last year after considering crop damage in Maharashtra due to unseasonal rains and hailstorms.
- According to trade sources in Maharashtra, shelf life of onion has reduced to 3-4 months this year from
 6-7 months due to rains and hailstorms during harvesting time.
- Onion prices are comparatively lower than last year in both wholesale and retail market because of crop damaged during harvesting time in producing regions.
- In Bangalore, onion is arriving in market from Local region and Maharashtra which are contributing approximately 40% and 60% respectively.

Onion wholesale Prices & Arrivals in Producing & Consumption Centers









Note: The above graph is made on data collected by Agriwatch through private sources because Agmarknet data are not consistent and lots of gaps in reporting

Onion Prices & Arrivals in Major Mandis as on 30.May.2015

Mandis	Nashik	Lasalgaon	Pimpalgaon	Niphad	Pune	Indore	Delhi	Bangalore
Price (Rs/Qtl)	500-2000	Closed	Closed	500-2200	Closed	500-1700	1200-1800	1500-2400
Arrivals (Qtl)	800	Closed	Closed	21600	Closed	20000	12000	20000

Onion Prices & Arrivals in Major Mandis as on 29.May.2015

Mandis	Nashik	Lasalgaon	Pimpalgaon	Niphad	Pune	Indore	Delhi	Bangalore
Price (Rs/Qtl)	500-1850	1300-1800	1200-1900	Closed	1400-2100	500-1700	1200-1700	1500-2200
Arrivals (Qtl)	800	12000	10000	Closed	9000	20000	12000	25000

(Source: AGRIWATCH)





(Source: Consumer Affairs)

Onion Prices in major markets - Wholesale vs. Retail as on 29 May 2015

ONION-Wholesale and Retail Prices						
Centre	Wholesale Prices (Rs./Qtl)	Retail Prices (Rs./Qtl)				
Centre	29-May-15	29-May-15				
DELHI	1200	2800				
LUCKNOW	1600	2000				
AHMEDABAD	1730	2000				
BHOPAL	900	1000				
MUMBAI	1800	2500				
JAIPUR	600	1500				
BHUBANESHWAR	1700	2000				
KOLKATA	1600	2400				
HYDERABAD	2000	2200				
BENGALURU	NR	2300				
TRIVANDRUM*	2900	3100				
CHENNAI#	1500	2000				

^{*}Small variety, # larger variety

Disclaime

The information contained in this document has been compiled by Agriwatch from sources believed to be reliable, such as NHB, Agmarknet, etc. and directly from traders in mandis. However, users of this data are requested to use the information with due caution and crosscheck with other sources. This document is not, and should not be construed as an offer to sell or buy any commodities. This document may not be reproduced, distributed or published without the express consent of SFAC



