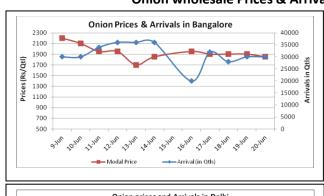
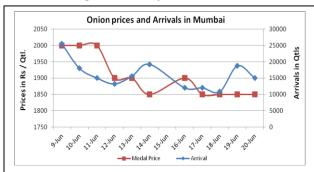
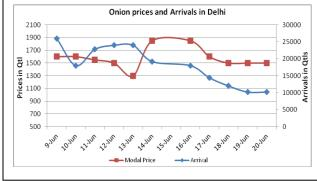
Onion Fundamentals:

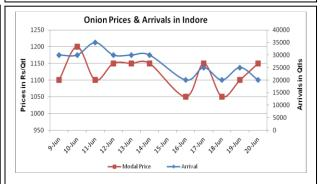
- NAFED has procured around 1100 tons of onion from Lasalgaon and Pimpalgaon APMC to stabilize onion prices in domestic market under Price Stabilization Fund (PSF) by central Government.
- A.P contributes approximately 30% of total production in Kharif season. So far in Kurnool approximately 10600 hectares area is sown.
- In Lasalgaon market prices are stable from last one week and hovering in the range of Rs 1400- Rs 2000/ quintal.
- In Maharashtra, kharif onion transplanting may decrease due to delay in monsoon. But if monsoon is timely and proper, kharif area may increase due to higher prices this year.

Onion wholesale Prices & Arrivals in Producing & Consumption Centers









(Source: AGRIWATCH)

Note: The above graph is made on data collected by Agriwatch through private sources because Agmarknet data are not consistent and lots of gaps in reporting.

Onion Prices & Arrivals in Major Mandis as on 20. June. 2015

	Mandis	Nashik	Lasalgaon	Pimpalgaon	Niphad	Pune	Indore	Delhi	Bangalore
	Price (Rs/Qtl)	700-1900	Closed	Closed	500-1800	Closed	500-1800	1200-2000	1500-2200
	Arrivals (Qtl)	1000	Closed	Closed	24000	Closed	20000	14400	30000

Onion Prices & Arrivals in Major Mandis as on 19. June. 2015

Mandis	Nashik	Lasalgaon	Pimpalgaon	Niphad	Pune	Indore	Delhi	Bangalore
Price (Rs/Qtl)	600-1800	1400-1800	1200-2000	Closed	1700-2000	400-1800	1000-2000	1500-2300
Arrivals (Qtl)	1200	11000	12500	Closed	25500	25000	10200	30000

(Source: AGRIWATCH)





(Source: Consumer Affairs)

Onion Prices in major markets - Wholesale vs. Retail as on 19 June 2015

ONION-Wholesale and Retail Prices						
Centre	Wholesale Prices (Rs./Qtl)	Retail Prices (Rs./Qtl)				
Centre	19-June-15	19-June-15				
DELHI	1388	3500				
LUCKNOW	1600	2000				
AHMEDABAD	2500	2800				
BHOPAL	1500	1600				
MUMBAI	NR	NR				
JAIPUR	800	1700				
BHUBANESHWAR	2200	2600				
KOLKATA	2000	3000				
HYDERABAD	2200	2400				
BENGALURU	2500	2700				
TRIVANDRUM*	3000	3200				
CHENNAI#	2100	2500				

^{*}Small variety, # larger variety

The information contained in this document has been compiled by Agriwatch from sources believed to be reliable, such as NHB, Agmarknet, etc. and directly from traders in mandis. However, users of this data are requested to use the information with due caution and crosscheck with other sources. This document is not, and should not be construed as an offer to sell or buy any commodities. This document may not be reproduced, distributed or published without the express consent of SFAC



