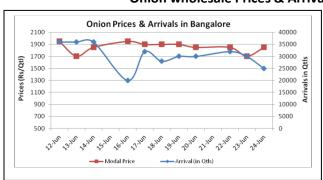
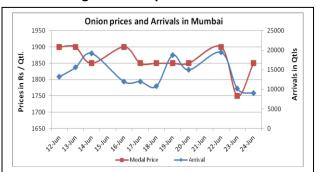
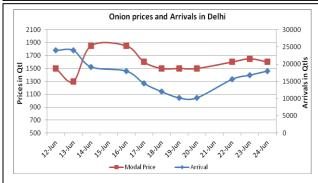
Onion Fundamentals:

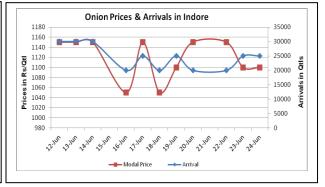
- NAFED has procured around 1100 tons of onion from Lasalgaon and Pimpalgaon APMC to stabilize onion prices in domestic market under Price Stabilization Fund (PSF) by central Government.
- In Mumbai, prices and arrivals have fallen sharply because of continuous rains and low quality of onion available in market.
- A.P contributes approximately 30% of total production in Kharif season. So far in Kurnool approximately 10600 hectares area is sown.
- In Lasalgaon market prices are stable from last one week and hovering in the range of Rs 1400- Rs 2000/ quintal.
- In Maharashtra, kharif onion transplanting may decrease due to delay in monsoon. But if monsoon is timely and proper, kharif area may increase due to higher prices this year.

Onion wholesale Prices & Arrivals in Producing & Consumption Centers









(Source: AGRIWATCH)

Note: The above graph is made on data collected by Agriwatch through private sources because Agmarknet data are not consistent and lots of gaps in reporting.

Onion Prices & Arrivals in Major Mandis as on 24. June. 2015

Mandis	Nashik	Lasalgaon	Pimpalgaon	Niphad	Pune	Indore	Delhi	Bangalore
Price (Rs/Qtl)	1200-1900	1400-1900	1500-1800	500-1800	1500-2200	NR	1200-2000	1500-2200
Arrivals (Qtl)	150	9000	10000	18000	10500	NR	18000	25000

Onion Prices & Arrivals in Major Mandis as on 23. June. 2015

Mandis	Nashik	Lasalgaon	Pimpalgaon	Niphad	Pune	Indore	Delhi	Bangalore
Price (Rs/Qtl)	1200-1900	1400-1800	1600-1800	700-1800	1500-2100	500-1700	1200-2100	1400-2000
Arrivals (Qtl)	300	9000	12500	24000	12000	25000	16800	30000

(Source: AGRIWATCH)





(Source: Consumer Affairs)

Onion Prices in major markets – Wholesale vs. Retail as on 24 June 2015

ONION-Wholesale and Retail Prices					
Combina	Wholesale Prices (Rs./Qtl)	Retail Prices (Rs./Qtl)			
Centre	24-June-15	24-June-15			
DELHI	1313	3400			
LUCKNOW	1600	2000			
AHMEDABAD	2500	2800			
BHOPAL	1700	2000			
MUMBAI	1950	2700			
JAIPUR	700	1600			
BHUBANESHWAR	2200	2600			
KOLKATA	2000	3000			
HYDERABAD	2300	2500			
BENGALURU	2500	2700			
TRIVANDRUM*	3000	3200			
CHENNAI#	2500	2900			

^{*}Small variety, # larger variety

-. . .

The information contained in this document has been compiled by Agriwatch from sources believed to be reliable, such as NHB, Agmarknet, etc. and directly from traders in mandis. However, users of this data are requested to use the information with due caution and crosscheck with other sources. This document is not, and should not be construed as an offer to sell or buy any commodities. This document may not be reproduced, distributed or published without the express consent of SFAC



