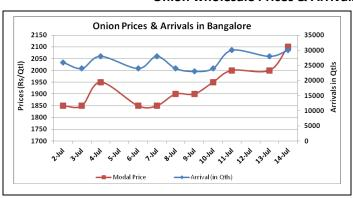
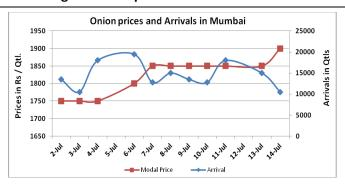
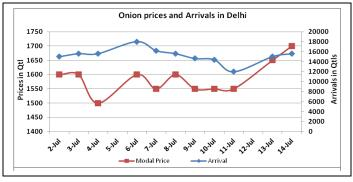
Onion Fundamentals:

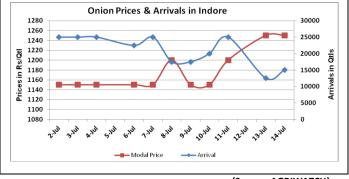
- In Delhi, modal wholesale prices are trading in a range of Rs 1438/quintal whereas retail prices are in the range of Rs 3600/ quintal.
- In Mumbai, supply is not at same pace due to rainfall which acts as a constraint.
- In Andhra Pradesh, Kharif sowing is in progress, till 08-07-2015, 4825 hectares Onion sown as compared to last year same period 5216 hectares and Kurnool district contribute approximately 30% to total production in State. So far 4612 hectares of area is sown in Kurnool district.
- In Karnataka, kharif sowing is in progress. As on 29.06.2015 41807 hectares of area is sown from a targeted area of 120240 hectares. Maximum sowing is done in Dharwad district so far 29740 hectares.

Onion wholesale Prices & Arrivals in Producing & Consumption Centers









(Source: AGRIWATCH)

Note: The above graph is made on data collected by Agriwatch through private sources because Agmarknet data are not consistent and lots of gaps in reporting.

Onion Prices & Arrivals in Major Mandis as on 14. July. 2015

Mandis	Nashik	Lasalgaon	Pimpalgaon	Niphad	Pune	Indore	Delhi	Bangalore
Price (Rs/Qtl)	1800-2200	1850-2200	1400-2000	1100-2400	1800-2400	500-2000	1200-2200	1600-2600
Arrivals (Qtl)	1000	7000	12500	18000	6000	15000	15600	30000

Onion Prices & Arrivals in Major Mandis as on 13. July. 2015

Mandis	Nashik	Lasalgaon	Pimpalgaon	Niphad	Pune	Indore	Delhi	Bangalore
Price (Rs/Qtl)	1700-2000	1500-2100	1500-2200	1000- 2070	1800-2300	500-2000	1200-2100	1600-2400
Arrivals (Qtl)	1400	7000	9250	18000	6000	12500	15000	28000

(Source: AGRIWATCH)





Onion Prices in major markets - Wholesale vs. Retail as on 14 July 2015

ONION-Wholesale and Retail Prices						
Centre	Wholesale Prices (Rs./Qtl)	Retail Prices (Rs./Qtl) 14-July-15				
Centre	14-July-15					
DELHI	1400	3600				
LUCKNOW	2200	3000				
AHMEDABAD	2700	3000				
BHOPAL	1800	2000				
MUMBAI	1850	2600				
JAIPUR	850	1500				
BHUBANESHWAR	2400	2800				
KOLKATA	1900	3000				
HYDERABAD	2400	2500				
BENGALURU	2600	2800				
TRIVANDRUM*	4500	4900				
CHENNAI#	2500	3000				

^{*}Small variety, # larger variety

(Source: Consumer Affairs)

Disclaimer

The information contained in this document has been compiled by Agriwatch from sources believed to be reliable, such as NHB, Agmarknet, etc. and directly from traders in mandis. However, users of this data are requested to use the information with due caution and crosscheck with other sources. This document is not, and should not be construed as an offer to sell or buy any commodities. This document may not be reproduced, distributed or published without the express consent of SFAC



